



XJ6F (B791) MALAYSIA



1PB79-440E1

XJ6F
PARTS CATALOGUE
©2014 by Yamaha Motor Co., Ltd.
1st edition, September 2014
All rights reserved.
Any reprinting or unauthorized use
without the written permission of
Yamaha Motor Co., Ltd.
is expressly prohibited.
Printed in Japan.

FOREWORD

This Parts Catalogue is related to the parts for the model(s) on the cover page. When you are ordering replacement parts, please refer to this Parts Catalogue and quote both part numbers and part names correctly.

 Modifications or additions which have been made after the issue of the Parts Catalogue will be announced in the Parts News.

It is advisable that you make the necessary corrections to the Parts Catalogue according to the Parts News.

2. Abbreviations

The following abbreviations are used in this Parts Catalogue.

"UR" Use specified parts number.

"UN" Use as many as needed.

"AP" Alternate Parts

"LM" Locally Made (Parts need to be ordered locally)

"F#" Frame No. (Applicable machine No.)

"O/S" Over Size

- 3. The number of components for assembly
 - Parts, which are to be supplied in an assembly, are listed with a dot (.) in front of the part name as shown below.
 - The numeral appearing to the right of each component part indicates the quantity of parts for each assembly unit.

PART NO.	DESCRIPTION	Q'TY	REMARKS
2F5-83310-60	FRONT FLASHER LIGHT ASSY	2	
115-83311-60	.BULB (6V-18W)	1	

4. Applicable colours of graphics are represented in the "REMARKS" as shown below.

PART NO.	DESCRIPTION	Q'TY	REMARKS
2N4-24110-00-X5	FUEL TANK COMP.	2	MXR
3J1-24240-10	.GRAPHIC, FUEL TANK	1	FOR MXR

5. Note that the illustrations for reference in finding parts numbers are not to be used for assembling. When assembling, please use the applicable service manual.

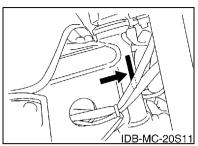
6. The asterisk (*) before a reference number indicates modified items after the first edition.

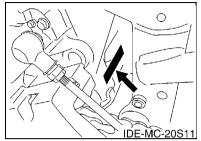
FOREWORD

7. Applicable Serial No.

Frame Serial No.

Engine Serial No.





8. Applicable Colour Code (The (*) mark shows Model colour.)

Abbreviation	Colour Name	Colour Code
BWC1(*)	BLUISH WHITE COCKTAIL 1	0390
DNMN(*)	DARK GRAY METALLIC N	1366
DPBM15	DEEP PURPLISH BLUE METALLIC 15	1329
LGB	LOW GLOSS BLACK	0098
MBL2	MAT BLACK 2	0582

9. Applicable Starting Serial No.

Frame Serial No.

Serial No.	Name Of Q'ty Column	Model Code
	B791	B791

Engine Serial No.

Serial No.	Name Of Q'ty Column	Model Code
	B791	B791

CONTENTS

ENGINE

CYLINDER HEAD	
CRANKSHAFT & PISTON	2
VALVE	
CAMSHAFT & CHAIN	5
WATER PUMP	
RADIATOR & HOSE	7
OIL PUMP	
OIL CLEANER	10
INTAKE	
INTAKE 2	
AIR INDUCTION SYSTEM	
EXHAUST	
CRANKCASE	
CRANKCASE COVER 1	
STARTER	
CLUTCH	
TRANSMISSION	
SHIFT CAM & FORK	
SHIFT SHAFT	25
CHASSIS	
FRAME	27
FENDER	
SIDE COVER	30
REAR ARM	20
DEAD QUIODENIQUON	
REAR SUSPENSION	
STEERING	33
	33 34
STEERING	33 34 35
STEERINGFRONT FORKFUEL TANKSEAT	
STEERING FRONT FORK FUEL TANK SEAT FRONT WHEEL	
STEERINGFRONT FORKFUEL TANKSEAT	
STEERING FRONT FORK FUEL TANK SEAT FRONT WHEEL FRONT BRAKE CALIPER REAR WHEEL	33 34 35 37 39 40 41
STEERING FRONT FORK FUEL TANK SEAT FRONT WHEEL FRONT BRAKE CALIPER REAR WHEEL REAR BRAKE CALIPER	33 34 35 37 39 40 41 42
STEERING FRONT FORK FUEL TANK SEAT FRONT WHEEL FRONT BRAKE CALIPER REAR WHEEL REAR BRAKE CALIPER STEERING HANDLE & CABLE	33 34 35 37 39 40 41 42 44
STEERING FRONT FORK FUEL TANK SEAT FRONT WHEEL FRONT BRAKE CALIPER REAR WHEEL REAR BRAKE CALIPER STEERING HANDLE & CABLE FRONT MASTER CYLINDER	33 34 35 37 39 40 41 42 44 45
STEERING FRONT FORK FUEL TANK SEAT FRONT WHEEL FRONT BRAKE CALIPER REAR WHEEL REAR BRAKE CALIPER STEERING HANDLE & CABLE FRONT MASTER CYLINDER STAND & FOOTREST	33 34 35 37 39 40 41 42 44 45
STEERING FRONT FORK FUEL TANK SEAT FRONT WHEEL FRONT BRAKE CALIPER REAR WHEEL REAR BRAKE CALIPER STEERING HANDLE & CABLE FRONT MASTER CYLINDER STAND & FOOTREST REAR MASTER CYLINDER	33 34 35 37 39 40 41 42 44 45 46
STEERING FRONT FORK FUEL TANK SEAT FRONT WHEEL FRONT BRAKE CALIPER REAR WHEEL REAR BRAKE CALIPER STEERING HANDLE & CABLE FRONT MASTER CYLINDER STAND & FOOTREST REAR MASTER CYLINDER COWLING 1	33 34 35 37 39 40 41 42 44 45 45 50
STEERING FRONT FORK FUEL TANK SEAT FRONT WHEEL FRONT BRAKE CALIPER REAR WHEEL REAR BRAKE CALIPER STEERING HANDLE & CABLE FRONT MASTER CYLINDER STAND & FOOTREST REAR MASTER CYLINDER	33 34 35 37 39 40 41 42 44 45 46 50 52

STARTING MOTOR	5
FLASHER LIGHT	
METER	60
HEADLIGHT	
TAILLIGHT	6
HANDLE SWITCH & LEVER	6
ELECTRICAL 1	6
ELECTRICAL 2	6
INDEX	
NUMERICAL INDEX	6

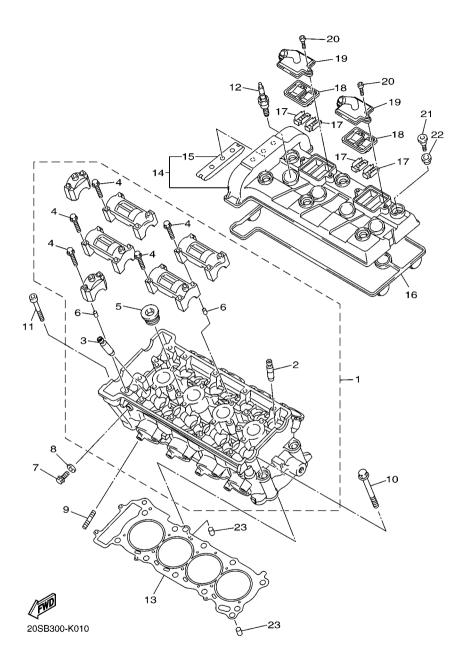


FIG. 1 CYLINDER HEAD

	TO. I OTEMBER TEAD				
REF NO.	PART NO.	DESCRIPTION	B791	REMARKS	
1	20S-11101-00	CYLINDER HEAD ASSY	1		
2	5EB-11133-10	.GUIDE, VALVE 1	8		
3	20S-11134-10	.GUIDE, VALVE 2	8		
4	90105-06027	.BOLT, FLANGE	20		
5	90340-20090	.PLUG, STRAIGHT SCREW	3		
6	91808–16023	.PIN, DOWEL			
7	95022-08012	BOLT, FLANGE	1		
8	90430-08119	GASKET	1		
9	95612-08625	BOLT, STUD	8		
10	90119-10003	BOLT, WITH WASHER	10		
11	91312–06060	BOLT			
12	94701-00318	PLUG, SPARK (NGK R CR9E)	4		
13	20S-11181-00	GASKET, CYLINDER HEAD 1	1		
14	1B3-11191-10	COVER, CYLINDER HEAD 1	1		
15	5BE-12241-00	.GUIDE, STOPPER 2	1		
16	20S-11193-00	GASKET, HEAD COVER 1			
17	5SL-1482K-00	PLATE	4		
18	5SL-14890-00	REED VALVE ASSY	2		
19	5SL-14899-00	CAP, CASE	2		
20	91312-06020	BOLT	4		
21	90109–066F0	BOLT			
22	5VY-1111G-00	RUBBER, MOUNT 1	6		
23	99530-10114	PIN, DOWEL	2		
			- - -		

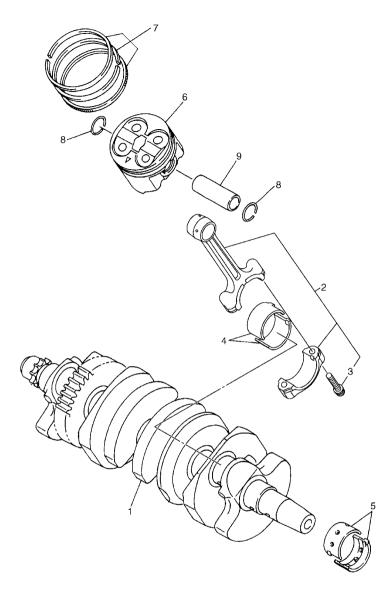




FIG. 2 CRANKSHAFT & PISTON

riu	FIG. 2 CHANKSHAFT & PISTON						
REF.	PART NO.	DESCRIPTION	B791				REMARKS
1	20S-11411-00	CRANKSHAFT	1				
2	5VX-11650-00	CONNECTING ROD ASSY	4				
3	5VX-11654-00	.BOLT, CONNECTING ROD	2				
4	5VX-11656-00	PLANE BEARING, CONNECTING ROD	8				UR BLUE
	5VX-11656-10	PLANE BEARING, CONNECTING ROD	8				UR BLACK
	5VX-11656-20	PLANE BEARING, CONNECTING ROD	8	- -			UR BROWN
	5VX-11656-30	PLANE BEARING, CONNECTING ROD	8				UR GREEN
5	5EB-11416-A0	PLANE BEARING, CRANKSHAFT 1	10				UR WHITE
	5EB-11416-00	PLANE BEARING, CRANKSHAFT 1	10				UR BLUE
	5EB-11416-10	PLANE BEARING, CRANKSHAFT 1	10				UR BLACK
	5EB-11416-20	PLANE BEARING, CRANKSHAFT 1	10	-			UR BROWN
	5EB-11416-30	PLANE BEARING, CRANKSHAFT 1	10				UR GREEN
6	5SL-11631-00	PISTON (STD)	4				
7	20S-11603-00	PISTON RING SET (STD)	4				
8	93450-17129	CIRCLIP	8				
9	20S-11633-00	PĪN, PĪSTON	4	-			
				- -			
				- -		-	

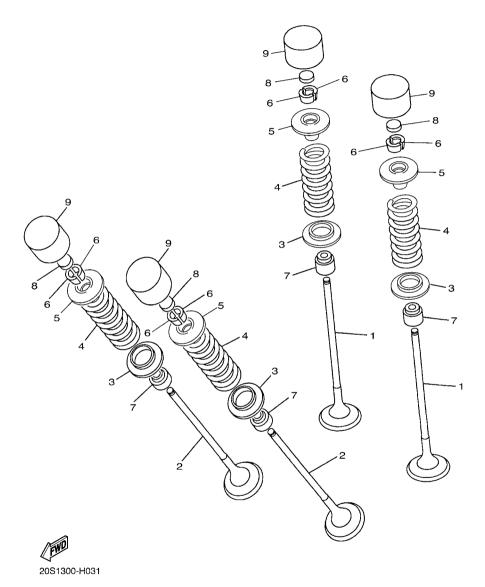


FIG. 3 VALVE

REF	DADTNO	DECODIDATION	-	DEMARKS
NO.	PART NO.	DESCRIPTION VALVE INTAKE	0 B791	REMARKS
1	20S-12111-00	VALVE, INTAKE	8	
2	20S-12121-00	VALVE, EXHAUST	8	
3	5EB-12126-00	SEAT, VALVE SPRING 2	16	
4	20S-12113-00	SPRING, VALVE INNER	16	
5	5EB-12127-00	RETAINER, VALVE SPRING	16	
6	1HX-12118-00	LOCK, VALVE SPRING RETAINER	32	
7	4TV-12119-00	SEAL, VALVE STEM	16	
8	1HX-12168-00	PAD, ADJUSTING 2 (1.20)	16	UR
	1HX-12168-20	PAD, ADJUSTING 2 (1.25)	16	UR
	1HX-12168-40	PAD, ADJUSTING 2 (1.30)	16	UR
	1HX-12168-60	PAD, ADJUSTING 2 (1.35)		- _{UR}
	1HX-12168-80	PAD, ADJUSTING 2 (1.40)	16	UR
	1HX-12168-A0	PAD, ADJUSTING 2 (1.45)	16	UR
	1HX-12168-F0	PAD, ADJUSTING 2 (1.50)	16	UR
	1HX-12168-H1	PAD, ADJUSTING 2 (1.55)	16	UR
	1HX-12168-K1	PAD, ADJUSTING 2 (1.60)		- _{UR}
	1HX-12168-M1	PAD, ADJUSTING 2 (1.65)	16	UR
	1HX-12168-R1	PAD, ADJUSTING 2 (1.70)	16	UR
	1HX-12168-U1	PAD, ADJUSTING 2 (1.75)	16	UR
	1HX-12168-W1	PAD, ADJUSTING 2 (1.80)	16	UR
	1HX-12168-Y1	PAD, ADJUSTING 2 (1.85)		-ur
	1HX-12169-11	PAD, ADJUSTING 2 (1.90)	16	UR
	1HX-12169-31	PAD, ADJUSTING 2 (1.95)	16	UR
	1HX-12169-50	PAD, ADJUSTING 2 (2.00)	16	UR
	1HX-12169-70	PAD, ADJUSTING 2 (2.05)	16	UR
	1HX-12169-90	PAD, ADJUSTING 2 (2.10)	1 6	-uR
	1HX-12169-E0	PAD, ADJUSTING 2 (2.15)	16	UR

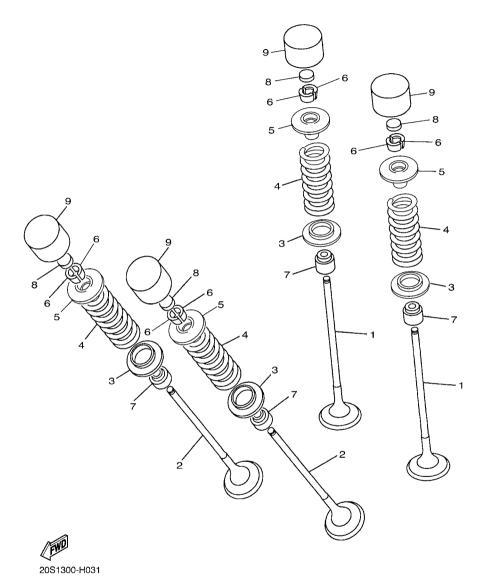


FIG. 3 VALVE

REF. NO. PART NO. DESCRIPTION Each REMARKS	
8 1HX-12169-G0 PAD, ADJUSTING 2 (2.20) 16 UR 1HX-12169-J0 PAD, ADJUSTING 2 (2.25) 16 UR 1HX-12169-L0 PAD, ADJUSTING 2 (2.30) 16 UR 1HX-12169-N0 PAD, ADJUSTING 2 (2.35) 16 UR 1HX-12169-T0 PAD, ADJUSTING 2 (2.40) 16 UR 9 5EB-12153-10 LIFTER, VALVE 16 UR YELLOW	S
1HX-12169-L0 PAD, ADJUSTING 2 (2.30) 16 UR 1HX-12169-N0 PAD, ADJUSTING 2 (2.35) 16 UR 1HX-12169-T0 PAD, ADJUSTING 2 (2.40) 16 UR 9 5EB-12153-10 LIFTER, VALVE 16 UR YELLOW	
1HX-12169-N0 PAD, ADJUSTING 2 (2.35) 1HX-12169-T0 PAD, ADJUSTING 2 (2.40) 9 5EB-12153-10 LIFTER, VALVE 16 UR UR UR UR UR VELLOW	
1HX-12169-T0 PAD, ADJUSTING 2 (2.40) 16 UR 9 5EB-12153-10 LIFTER, VALVE 16 UR YELLOW	
9 5EB-12153-10 LIFTER, VALVE 116 16 UR YELLOW	
5EB-12153-09 LIFTER, VALVE (O/S) 16 AP GREEN	

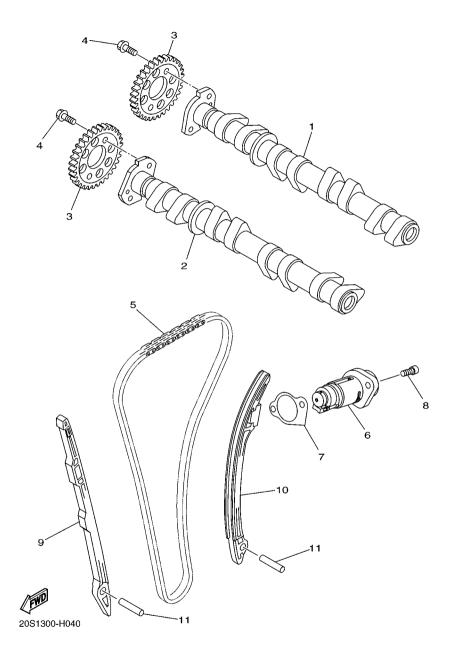


FIG. 4 CAMSHAFT & CHAIN

	id. 4 Callottal La Chair						
REF NO.	PART NO.	DESCRIPTION	B791			REM	IARKS
1	20S-12170-00	CAMSHAFT ASSY 1	1				
2	20S-12180-00	CAMSHAFT ASSY 2	1				
3	20S-12176-00	SPROCKET, CAM CHAIN	2				
4	90105-07004	BOLT, FLANGE	4				
5	94591–68120	CHAIN (98XRH2010-120N2)	1				
6	20S-12210-10	TENSIONER ASSY, CAM CHAIN	1		-		
7	2C0-12213-00	GASKET, TENSIONER CASE	1				
8	90110-06335	BOLT, HEXAGON SOCKET HEAD	2				
9	2C0-12251-00	DAMPER, CHAIN 1	1				
10	13S-12252-00	DAMPER, CHAIN 2	1				
- - 11	93607–44002	PIN, DOWEL	2		-		
			_		_		
			-		-		
						•	

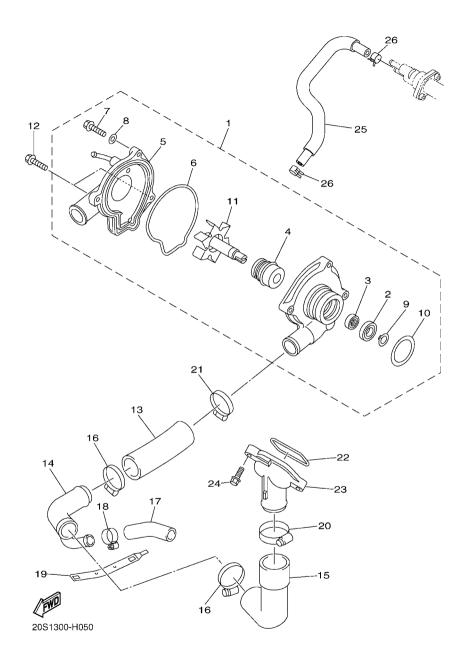


FIG. 5 WATER PUMP

rid	G. 5 WATER FOWE						
REF NO.	PART NO.	DESCRIPTION	B791	REMARKS			
1	20S-12420-01	WATER PUMP ASSY	1				
2	93306-00106	.BEARING	1				
3	93101–12173	.OIL SEAL	1				
4	5VK-12438-00	.SEAL, MECHANICAL	1				
5	5SL-12422-00	.COVER, HOUSING	1				
6	5EB-12439-00	.O-RING					
7	95024-06020	.BOLT, FLG.(SMALL HEAD)	2				
8	90430-06014	.GASKET	1				
9	99009-12400	.CIRCLIP	1				
10	93210-33133	.O-RING	1				
11	20S-12450-00	.IMPELLER SHAFT ASSY	- -1 - -+				
12	90110-06086	BOLT, HEXAGON SOCKET HEAD	2				
13	4NK-12579-00	HOSE 4	1				
14	20S-12581-01	JOINT, HOSE 1	1				
15	5EB-12577-01	HOSE 2	1				
16	90450–35001	HOSE CLAMP ASSY		-			
17	5SL-12588-01	HOSE 5	1				
18	90450-22017	HOSE CLAMP ASSY	1				
19	5GV-1246E-00	COVER 2	1				
20	90450-38003	HOSE CLAMP ASSY	1				
21	90450–32006	HOSE CLAMP ASSY		-			
22	93210-46001	O-RING	1				
23	5EB-12469-00	JOINT 1	1				
24	90105-06053	BOLT, FLANGE	2				
25	5VX-1243A-00	HOSE 1	1				
26	90467–110A2	CLIP		-			

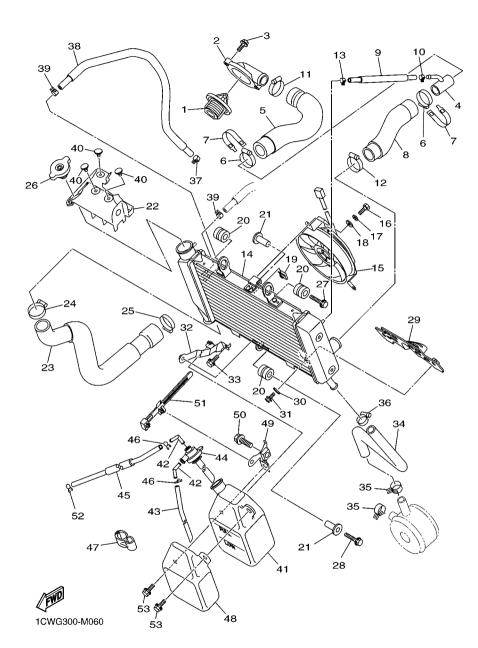


FIG. 6 RADIATOR & HOSE

	Id. 6 HADIATOTI & HOGE						
REF NO.	PART NO.	DESCRIPTION	B791	REMARKS			
1	5SL-12410-00	THERMOSTAT ASSY	1				
2	5VX-12413-00	COVER, THERMOSTAT	1				
3	90105-06164	BOLT, FLANGE	2				
4	20S-12582-01	JOINT, HOSE 2	1				
5	20S-12578-00	HOSE 3	1				
6	90450–32003	HOSE CLAMP ASSY					
7	20S-1246E-00	COVER 2	2				
8	20S-12551-00	HOSE 7	1				
9	90445–12012	HOSE	1				
10	90467-11090	CLIP	1				
11	90450–32006	HOSE CLAMP ASSY	· - ₁ - -				
12	90450-32003	HOSE CLAMP ASSY	1				
13	90467-11090	CLIP	1				
14	20S-12461-01	RADIATOR COMP	1				
15	20S-12405-20	BLOWER ASSY	1				
16	97307–06012	BOLT					
17	92907–06100	WASHER, SPRING	3				
18	92907-06600	WASHER, PLATE	3				
19	1AA-12535-00	PLATE	3				
20	90480-15363	GROMMET	3				
21	90387–0614M	COLLAR					
22	36P-2117U-00	COVER 6	1				
23	20S-12579-00	HOSE 4	1				
24	90450-32003	HOSE CLAMP ASSY	1				
25	90450-32006	HOSE CLAMP ASSY	1				
26	22W-12462-00	CAP, RADIATOR	· ₁ - - -				
27	95802–06025	BOLT, FLANGE	1				

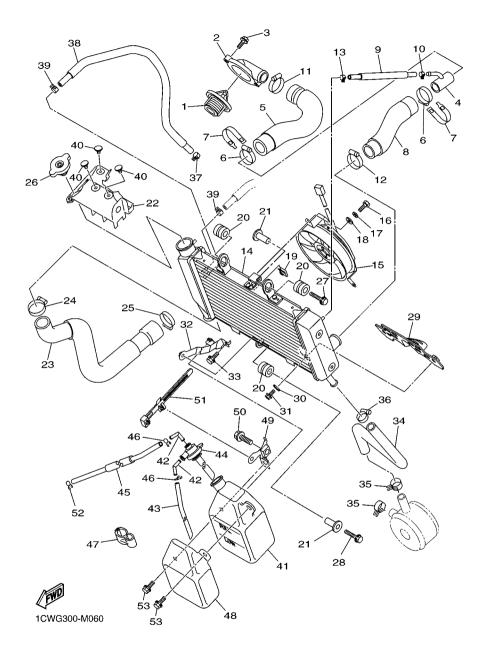


FIG. 6 RADIATOR & HOSE

	ia. O HADIATOTI WHOLE						
REF NO.	PART NO.	DESCRIPTION	B791				REMARKS
28	95802-06030	BOLT, FLANGE	1				
29	20S-12535-00	PLATE	1				
30	90201-06025	WASHER, PLATE	2				
31	95824-06012	BOLT, FLANGE	2				
32	20S-1244E-00	BRACKET 1	1				
33	95822-06012	BOLT, FLANGE	1	-	-	† -	
34	20S-12589-00	HOSE 6	1				
35	90467-200A0	CLIP	2				
36	90450-22017	HOSE CLAMP ASSY	1				
37	90467-11090	CLIP	1				
38	90445–12009	HOSE	1	-	- -	† -	
39	90467-11090	CLIP	2				
40	90269-05074	RIVET	3				
41	4P5-21871-00	TANK, RECOVERY	1				
42	26H-21828-00	ELBOW	2				
43	90445–081F2		1		- -	+ -	
44	20S-21875-10	CAP	1				
45	90445-08025	HOSE	1				
46	90467-08075	CLIP	2				
47	90464-10233	CLAMP	1				
48	4P5–2172W–00	COVER	1		- -	 	
49	4P5-21873-00	BRACKET, RECOVERY TANK	1				
50	95822-10020	BOLT, FLANGE	1				
51	90464-07012	CLAMP	1				
52	90467-08075	CLIP	1				
53	95827–06016	BOLT, FLANGE	2	- -	- -	 	

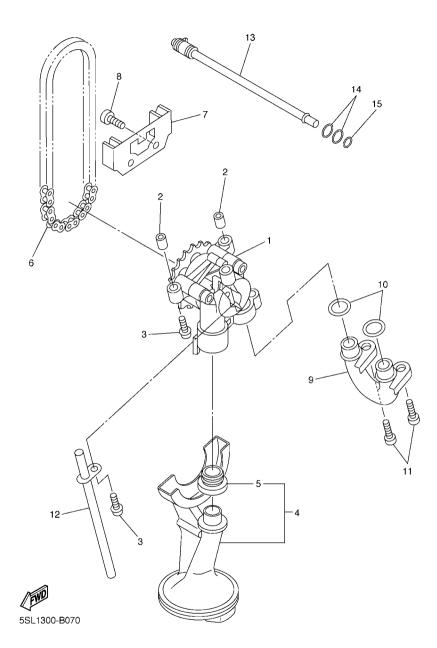


FIG. 7 OIL PUMP

FIG	. 7 OIL PUMI	,					
REF NO.	PART NO.	DESCRIPTION	B791				REMARKS
1	5MT-13300-00	OIL PUMP ASSY	1				
2	91808-17032	PIN, DOWEL	2				
3	95812-06030	BOLT, FLANGE	3				
4	5SL-13410-00	STRAINER HOUSING ASSY	1				
5	5EB-13415-00	.SEAL, OIL STRAINER	1				
6	94580–25080	CHAIN, DRIVE (DID25 80L)	1	- -		- -	
7	5EB-13898-00	HOLDER	1				
8	90110-06161	BOLT, HEXAGON SOCKET HEAD	2				
9	2C0-13416-00	PIPE, OIL 1	1				
10	93210-14003	O-RING	2				
11	90110-06161	BOLT, HEXAGON SOCKET HEAD	2	- -		- -	
12	5EB-13161-00	PIPE, DELIVERY 1	1				
13	5EB-1316E-00	PIPE, DELIVERY 5	1				
14	93210-09165	O-RING	2				
15	93210-06667	O-RING	1				
				- -		 	
				- -		 	
			<u> </u>	- -			

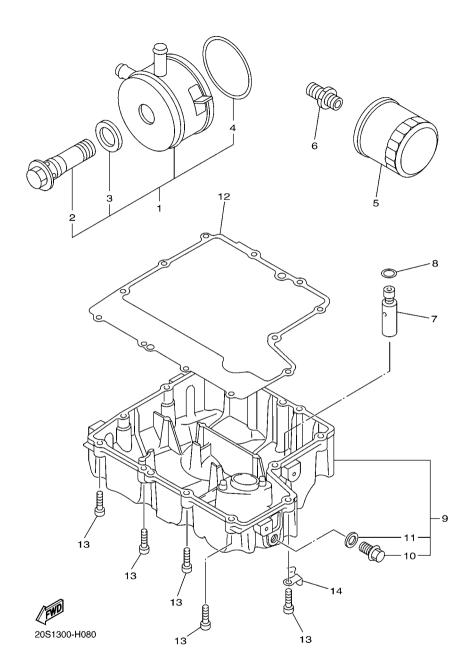


FIG. 8 OIL CLEANER

FIG	i. 8 OIL CLEA	INER					
REF NO.		DESCRIPTION	B791				REMARKS
1	5EB-13470-00	OIL COOLER ASSY	1				
2	5EB-12822-00	.BOLT, UNION	1				
3	5EB-13475-00	.GASKET	1				
4	5JW-13473-00	.O-RING	1				
5	5GH-13440-50	ELEMENT ASSY, OIL CLEANER	1				
6	90401–20008	BOLT, UNION	1	-	-		
7	3KS-13490-00	RELIEF VALVE ASSY	1				
8	93210–15566	O-RING	1				
9	20S-13400-00	STRAINER COVER ASSY	1				
10	90340-14132	.PLUG, STRAIGHT SCREW	1				
11	214–11198–01	GASKET	1		- -		
12	20S-13414-00	GASKET, STRAINER COVER	1				
13	91312-06025	BOLT	12				
14	90465-10030	CLAMP	1				
				- -	- -		
					- -		
				- -	- -	 	

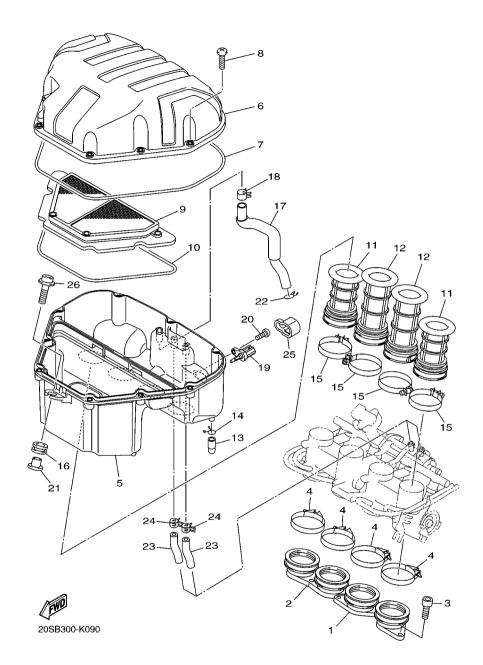


FIG. 9 INTAKE

	. J INTAKE						
REF NO.	ΡΔΑΤ ΝΩ	DESCRIPTION	B791				REMARKS
1	20S-13586-00	JOINT, CARBURETOR 1	1				
2	20S-13596-00	JOINT, CARBURETOR 2	1				
3	91312-06020	BOLT	6				
4	90450-63006	HOSE CLAMP ASSY	4				
5	20S-14411-00	CASE, AIR CLEANER 1	1				
6	20S-14421-00	CASE, AIR CLEANER 2	1		- -	- -	
7	20S-14452-00	SEAL	1				
8	98902-05020	SCREW, BIND	9				
9	20S-14451-00	ELEMENT, AIR CLEANER	1				
10	20S-14457-00	SEAL	1				
11	20S-14453-00	JOINT, AIR CLEANER 1	2	- -	-	 	
12	20S-14463-00	JOINT, AIR CLEANER 2	2				
13	4D9-1443E-00	PIPE, DRAIN	1				
14	90467-10041	CLIP	1				
15	90450-53007	HOSE CLAMP ASSY	4				
1 <u>6</u>	90480–12314	-GROMMET	- ₁	- -	-	 	
17	20S-15373-00	PIPE, BREATHER	1				
18	90467–15001	CLIP	1				
19	8FP-85886-00	SENSOR, AIR TEMPERATURE	1				
20	98902-05012	SCREW, BIND	1				
21	90387–06205	COLLAR	- ₁		- -	 	
22	90467–14015	CLIP	1				
23	5VX-14148-01	PIPE	2				
24	90467–17003	CLIP	2				
25	20S-1445C-00	HOLDER	1				
<u>_</u> 26	90110-06233	BOLT, HEXAGON SOCKET HEAD	- ₁		- -	 	
		-					

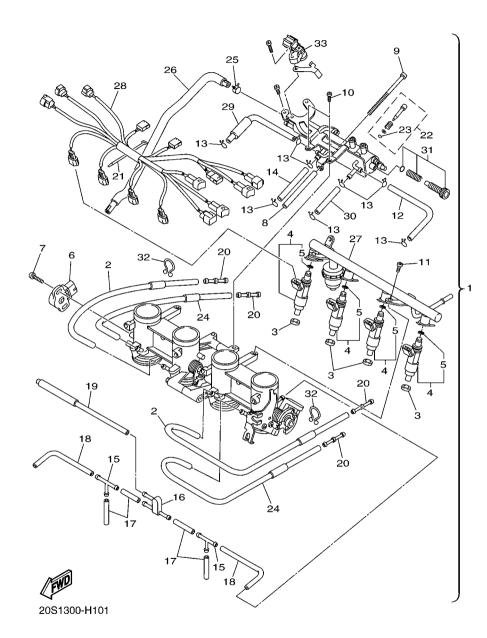


FIG. 10 INTAKE 2

REF				
NO.	PART NO.	DESCRIPTION	B791	REMARKS
1	20S-13750-20	THROTTLE BODY ASSY	1	
2	5VX-14348-00	.PIPE 1	2	
3	8FP-13556-00	.RUBBER, INJECTOR	4	
4	5VX-13761-00	.INJECTOR	4	
5	5PS-14147-00	O-RING	1	
6	2D1-85885-00	.THROTTLE SENSOR ASSY		- † -
7	4KM-24453-00	.SCREW	2	
8	5VX-14149-00	.PIPE	1	
9	5VX-14565-00	.SCREW	1	
10	98507-05010	.SCREW, PAN HEAD	2	
11	98507–06012	.SCREW, PAN HEAD		-
12	5VX-14396-00	.PIPE	1	
13	3UH-14937-00	.CLIP	8	
14	5VX-14987-00	.HOSE	1	
15	68V-24376-00	.PIPE, JOINT 1	2	
16	3XV-14251-00	.NIPPLE		-
17	5FL-14348-10	.PIPE 1	4	
18	68V-13533-00	.HOSE, VACUUM SENSING 4	2	
19	5VX-1410E-00	.HOSE	1	
20	5PW-14251-00	.NIPPLE	4	
21	4KM-14137-00	.CLIP		-
22	5JW-14104-00	.AIR SCREW SET	4	
23	3H1-14147-00	O-RING	1	
24	5VX-14349-00	.PIPE	2	
25	90467-11090	.CLIP	1	
26	20S-1243E-00	.HOSE 2		-
27	5VX-13160-00	.DELIVERY PIPE ASSY 1	1	

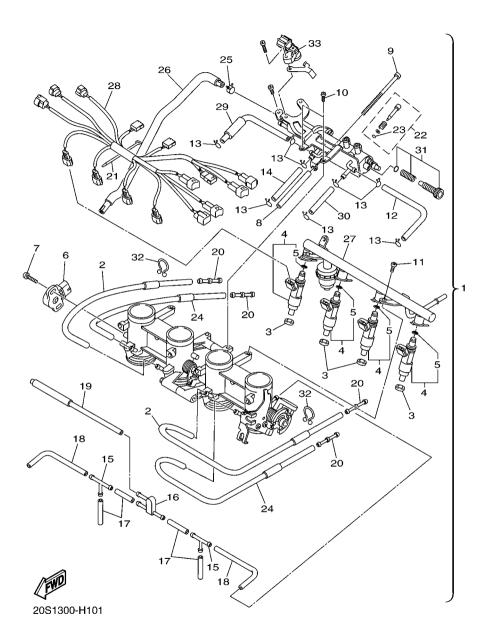


FIG. 10 INTAKE 2

REF	PART NO.	DESCRIPTION	=			REMARKS
NO.	20S-82386-10	.EXTENSION, WIRE HARNESS	1 B791			NEWIANNO
	5VX-13533-00	.HOSE, VACUUM SENSING 4	1			
	5VX-14807-00	.HOSE	1			
31	5VX-14503-00	.ADJUST SCREW SET	1			
32	90464–23041	.CLAMP	2			
33	5S7-82380-00	.SENSOR, PRESSURE	1	- -	-	
			_	_	- -	
			-	- -	-	-
				<u> </u>		
			-	- -	- -	_

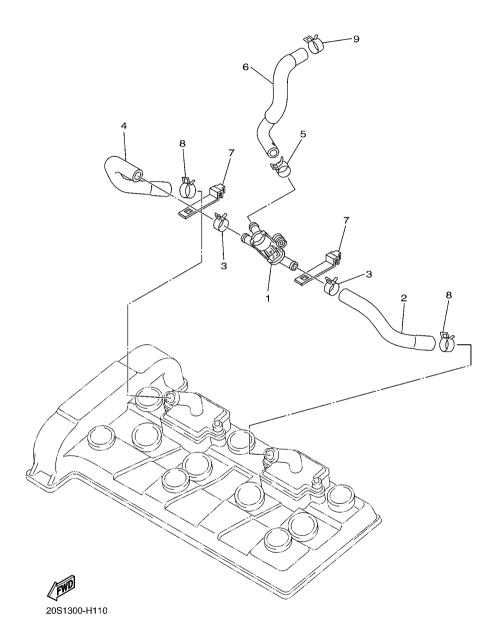


FIG. 11 AIR INDUCTION SYSTEM

110	I. II AIN INDUC	CHON STSTEW				
REF NO.	DADT NO	DESCRIPTION	B791			REMARKS
1	20S-14840-00	AIR CUT VALVE ASSY	1			
2	20S-14881-00	HOSE, BEND 1	1			
3	90467-17089	CLIP	2			
4	20S-14882-00	HOSE, BEND 2	1			
5	90467-17089	CLIP	1			
6	20S-14883-00	HOSE, BEND 3	1	- -	- † -	-
7	5JW-14723-00	COVER 1	2			
8	90467–17003	CLIP	2			
9	90467–17128	CLIP	1			
				- -	- + -	
				- -	- + -	-
				- -	_	-
			<u> </u>	_	_	

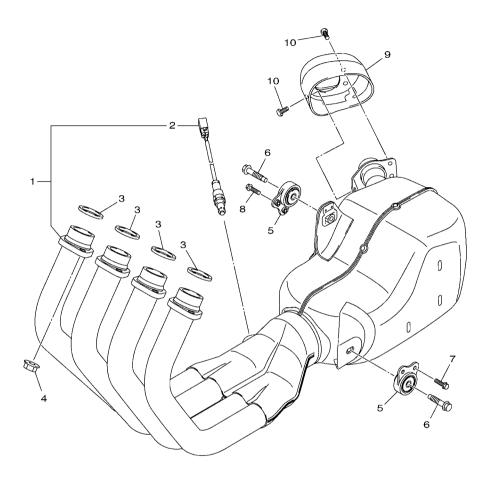




FIG. 12 EXHAUST

FIG	. 12 EXHAUS	Γ					
REF NO.		DESCRIPTION		B791			REMARKS
1	20S-14710-20	MUFFLER ASSY 1		1			
2	20S-8592A-00	.SENSOR, OXYGEN		1			
3	3YF-14613-01	GASKET, EXHAUST PIPE		4			
4	90179-08410	NUT		8			
5	20S-21445-01	STAY, MUFFLER 1		2			
6	90105–08164	BOLT, FLANGE		2	-	- + -	-
7	95824-06020	BOLT, FLANGE		2			
8	95824-06016	BOLT, FLANGE		2			
9	20S-14799-00	CAP		1			
10	92014-06010	BOLT, BUTTON HEAD		3			
		. – – – – – – – – – – – – – – – – – – –			· -	- + -	-
						_	
_					- -	-	
					- -	-	-

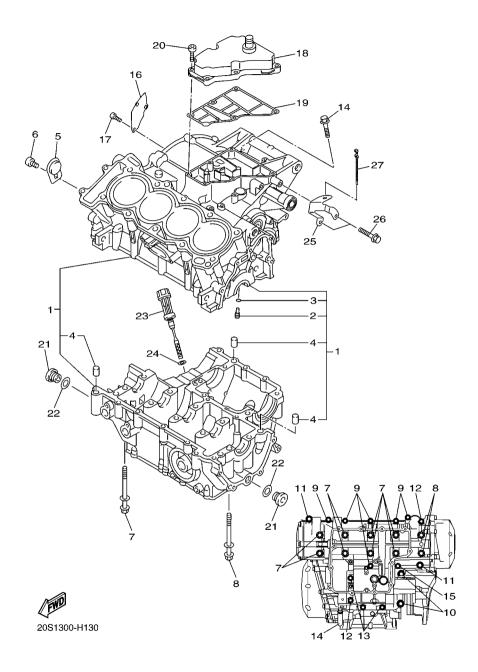


FIG. 13 CRANKCASE

		A0L		T	1	
REF NO.	PART NO.	DESCRIPTION	B791			REMARKS
1	20S-15100-09	CRANKCASE ASSY	1			
2	5EB-15155-00	.NOZZLE 3	4			
3	93210-04092	.O-RING	4			
4	99530-10014	.PIN, DOWEL	3			
5	5SL-15189-00	PLUG	1			
6	90149–06082	SCREW	-	† -	-	+ -
7	90119-08083	BOLT, WITH WASHER	8			
8	90119-08084	BOLT, WITH WASHER	2			
9	95812-06055	BOLT, FLANGE	6			
10	95812-08065	BOLT, FLANGE	2			
11	90109–06168	BOLT	- 2	 - -	-	-
12	95812-06065	BOLT, FLANGE	2			
13	95812-06045	BOLT, FLANGE	3			
14	95812-06100	BOLT, FLANGE	1			
15	90105-06145	BOLT, FLANGE	1			
16	20S-11165-00	PLATE, BREATHER	- 1	 	-	-
17	90149-06082	SCREW	з			
18	20S-15413-00	COVER	1			
19	20S-15462-00	GASKET, CRANKCASE COVER 3	1			
20	91312-06025	BOLT	6			
21	36Y-15189-00	PLUG	- 2	 	-	-
22	93210-16325	O-RING	2			
23	5EB-15362-10	PLUG, OIL LEVEL	1			
24	93210-09165	O-RING	1			
25	20S-15544-00	STAY 1	1			
26	95022–06012	BOLT, FLANGE	- 2	- -	-	
27	90464-34002	CLAMP	1			

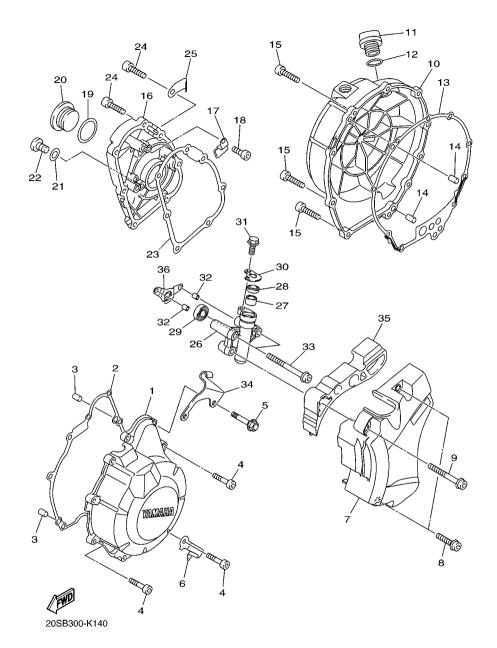


FIG. 14 CRANKCASE COVER 1

REF	PART NO.	DESCRIPTION	B791	REI	MARKS
1	36P-15411-01	COVER, CRANKCASE 1	1		
2	5VX-15451-01	GASKET, CRANKCASE COVER 1	1		
3	99530-08012	PIN, DOWEL	2		
4	90110-06295	BOLT, HEXAGON SOCKET HEAD	7		
5	90105-06194	BOLT, FLANGE	2		
6	90465–08045	CLAMP			
7	20S-15418-00	COVER, CHAIN CASE	1		
8	90110-06195	BOLT, HEXAGON SOCKET HEAD	2		
9	90110-06305	BOLT, HEXAGON SOCKET HEAD	1		
10	36P-15421-00	COVER, CRANKCASE 2	1		
11	3F9-15362-10	PLUG, OIL LEVEL	- -		
12	93210-27194	O-RING	1		
13	20S-15461-00	GASKET, CRANKCASE COVER 2	1		
14	93608-17263	PIN, DOWEL	2		
15	90110-06295	BOLT, HEXAGON SOCKET HEAD	10		
16	36P-15416-00	COVER, OIL PUMP			
17	90465-14011	CLAMP	1		
18	90110-06161	BOLT, HEXAGON SOCKET HEAD	1		
19	93210-32172	O-RING	1		
20	90340-32004	PLUG, STRAIGHT SCREW	1		
21	90430-08143	GASKET	- -		
22	92014-08014	BOLT, BUTTON HEAD	1		
23	20S-15456-00	GASKET, OIL PUMP COVER 1	1		
24	90110-06274	BOLT, HEXAGON SOCKET HEAD	7		
25	90465-10042	CLAMP	1		
26	20S-15425-10	COVER, GENERATOR 2	- -		
27	93317–11295	BEARING	1		

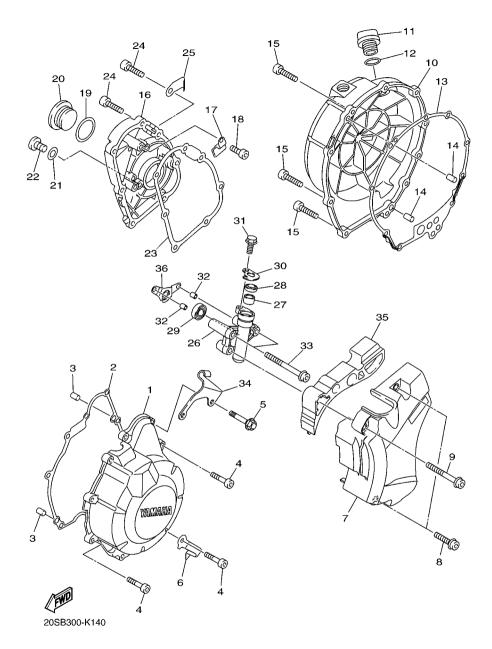


FIG. 14 CRANKCASE COVER 1

REF NO.	PART NO.	DESCRIPTION	B791			REMARKS
	93102-12224	OIL SEAL	1			
29	93109-08061	OIL SEAL	1			
30	20S-16384-00	PLATE, SEAT	1			
31	95022-06014	BOLT, FLANGE	1			
32	99590-08012	PIN, DOWEL	2			
33	90110-06307	BOLT, HEXAGON SOCKET HEAD		-	-	-
34	20S-15441-00	HOLDER, CLUTCH CABLE	1			
35	20S-15377-00	GUIDE, INLET	1			
36	20S-15185-00	PROTECTER, OIL SEAL	1			
			-		-	-
				-	-	-
					-	-
				- -	-	-
			1	1	<u> </u>	

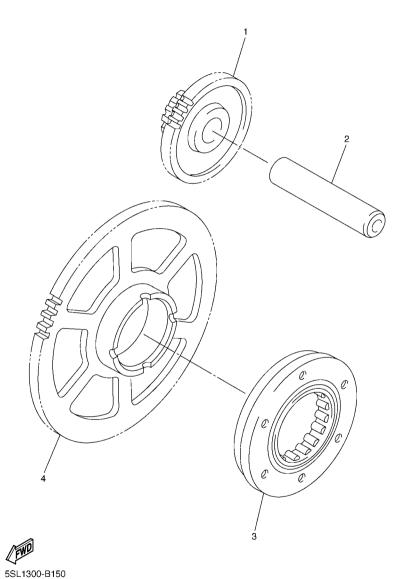


FIG. 15 STARTER

REF. NO.	PART NO.	DESCRIPTION		B791			REMARKS
1	20S-15512-00	GEAR, IDLER 1		1			
2	5EB-15521-00	SHAFT 1		1			
3	5SL-15590-00	STARTER ONE-WAY ASSY		1			
4	5MT-15515-00	GEAR 3		1		_ + -	-
				_		_ + -	
						_	
						_ + -	
					- -	- + -	

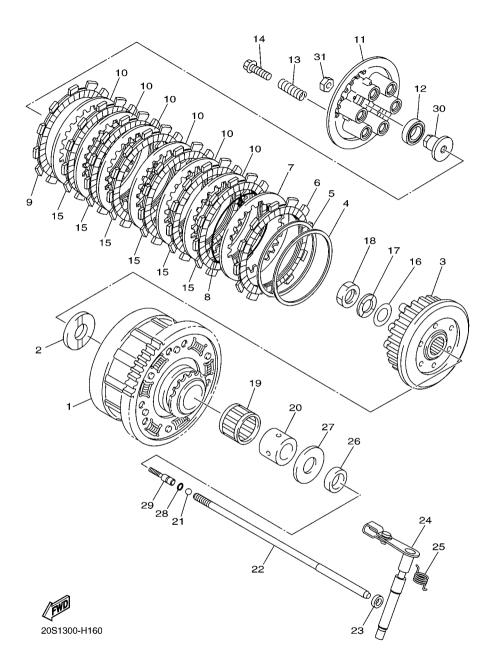


FIG. 16 CLUTCH

. 10 0201011			
PART NO.	DESCRIPTION	B791	REMARKS
20S-16150-00	PRIMARY DRIVEN GEAR COMP.	1	
5EB-16154-00	PLATE, THRUST 1	1	
20S-16371-10	BOSS, CLUTCH	1	
20S-16384-10	PLATE, SEAT	1	
5LV-16383-00	SPRING.,CUSHION	1	
5Y1-16331-01	PLATE, FRICTION 2		
3J2-16324-00	PLATE, CLUTCH 1 (T=2.0)	1	
20S-16385-00	RING SET	1	
4H7-16321-02	PLATE, FRICTION	1	
3J2-16324-00	PLATE, CLUTCH 1 (T=2.0)	6	
20S-16351-00	PLATE, PRESSURE 1		
93306-00304	BEARING	1	
90501-225A9	SPRING, COMPRESSION	6	
90119-06263	BOLT, WITH WASHER	6	
5LV-16321-20	PLATE, FRICTION	6	
90201–20030	WASHER, PLATE		-
90208–20001	WASHER, CONICAL SPRING	1	
90179–20007	NUT	1	
93310-340N8	BEARING	1	
90387–25024	COLLAR	1	
93511–32017	BALL		-
20S-16357-00	ROD, PUSH 2	1	
93109-08061	OIL SEAL	1	
20S-16380-00	PUSH LEVER ASSY	1	
90508-18052	SPRING, TORSION	1	
90201–25634	WASHER, PLATE		-
1AE-16164-00	PLATE, THRUST 2	1	
	PART NO. 20S-16150-00 5EB-16154-00 20S-16371-10 20S-16384-10 5LV-16383-00 5Y1-16331-01 3J2-16324-00 20S-16385-00 4H7-16321-02 3J2-16324-00 20S-16351-00 93306-00304 90501-225A9 90119-06263 5LV-16321-20 90201-20030 90208-20001 90179-20007 93310-340N8 90387-25024 93511-32017 20S-16357-00 93109-08061 20S-16380-00 90508-18052 90201-25634	PART NO. DESCRIPTION 20S-16150-00 PRIMARY DRIVEN GEAR COMP. 5EB-16154-00 PLATE, THRUST 1 20S-16371-10 BOSS, CLUTCH 20S-16384-10 PLATE, SEAT 5LV-16383-00 SPRING.,CUSHION 5Y1-16331-01 PLATE, FRICTION 2 3J2-16324-00 PLATE, CLUTCH 1 (T=2.0) 20S-16385-00 RING SET 4H7-16321-02 PLATE, FRICTION 3J2-16324-00 PLATE, CLUTCH 1 (T=2.0) 20S-16351-00 PLATE, CLUTCH 1 (T=2.0) 20S-16351-00 PLATE, PRESSURE 1 93306-00304 BEARING 90501-225A9 SPRING, COMPRESSION 90119-06263 BOLT, WITH WASHER 5LV-16321-20 PLATE, FRICTION 90201-20030 WASHER, PLATE 90208-20001 WASHER, PLATE 90208-20001 WASHER, CONICAL SPRING 90179-20007 NUT 93310-340N8 BEARING 90387-25024 COLLAR 93511-32017 BALL 20S-16357-00 ROD, PUSH 2 93109-08061 OIL SEAL 20S-16380-00 PUSH LEVER ASSY 90508-18052 SPRING, TORSION 90201-25634 WASHER, PLATE	PART NO. DESCRIPTION PART NO. DESCRIPTION PART NO. DESCRIPTION DESCRIPTI

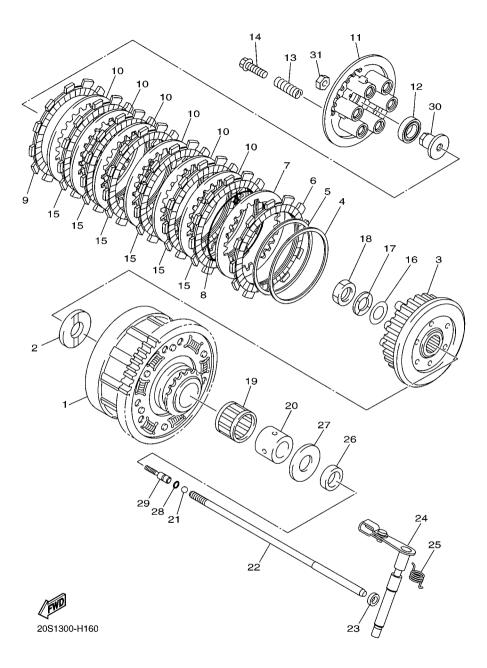


FIG. 16 CLUTCH

	. 10 CLUTCH						
REF NO.	PART NO.	DESCRIPTION		B791			REMARKS
28	93210-06632	O-RING		1			
29	20S-16356-00	ROD, PUSH 1		1			
30	20S-16358-00	PLATE, PUSH		1			
31	95302-06600	NUT		1			
						_ [-	
						- † -	
					-	- + -	-
				_	- -	_ _	-

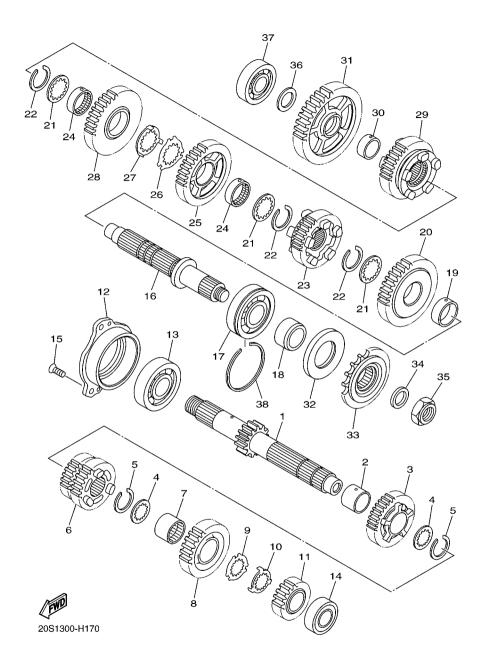


FIG. 17 TRANSMISSION

REF NO.	PART NO.	DESCRIPTION	B791		REMARKS
1	20S-17411-00	AXLE, MAIN (13T)	1		
2	90387-253M6	COLLAR	1		
3	20S-17151-00	GEAR, 5TH PINION (21T)	1		
4	90209–21332	WASHER	2		
5	93440-25186	CIRCLIP	2		
6	20S-17131-10	GEAR, 3RD PINION (18T/24T)	- -1 - -	- - + -	-
7	90387-2513E	COLLAR	1		
8	20S-17161-10	GEAR, 6TH PINION (24T)	1		
9	90209–22352	WASHER	1		
10	90209–21351	WASHER	1		
11	20S-17121-10	GEAR, 2ND PINION (19T)	1	- - + -	-
12	20S-15163-00	HOUSING, BEARING 1	1		
13	93306–30525	BEARING	1		
14	93306–20483	BEARING	1		
15	90151-06024	SCREW, COUNTERSUNK	3		
16	20S-17421-00	AXLE, DRIVE		- - + -	
17	93306-30550	BEARING	1		
18	90387–2504A	COLLAR	1		
19	90387-2813C	COLLAR	1		
20	20S-17221-00	GEAR, 2ND WHEEL (37T)	1		
21	90209–25342	WASHER	- 3	- - + -	-
22	93440-28062	CIRCLIP	3		
23	20S-17261-10	GEAR, 6TH WHEEL (26T)	1		
24	90387–2813D	COLLAR	2		
25	20S-17241-00	GEAR, 4TH WHEEL (32T)	1		
26	90209–25349	WASHER		- - + -	-
27	90209–25350	WASHER	1		

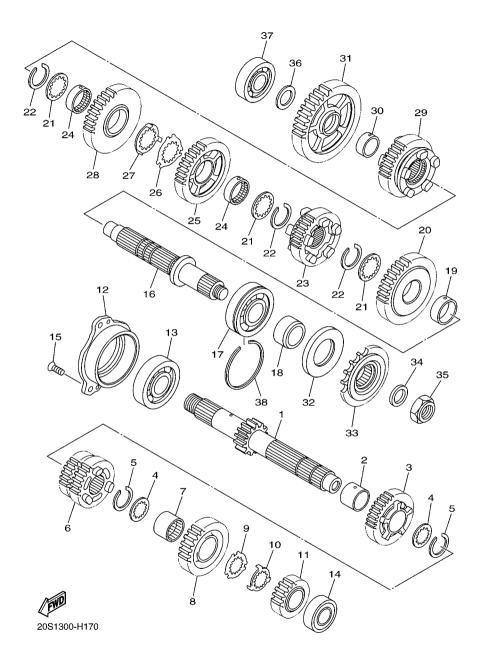


FIG. 17 TRANSMISSION

FIG	. 17 TRANSMI	SSION					
REF NO.	PART NO.	DESCRIPTION	B791				REMARKS
28	20S-17231-00	GEAR, 3RD WHEEL (28T)	1				
29	20S-17251-00	GEAR, 5TH WHEEL (25T)	1				
30	90387-2202V	COLLAR	1				
31	20S-17211-00	GEAR, 1ST WHEEL (37T)	1				
32	93102-35423	OIL SEAL	1				
33	20S-17460-00	SPROCKET, DRIVE (16T)	1		-	- † -	
34	90201–20023	WASHER, PLATE	1				
35	90179–20010	NUT	1				
36	90201–20278	WASHER, PLATE	1				
37	93306–20483	BEARING	1				
38	278–17424–01	CIRCLIP 1	1		-	- † -	
						- † -	-
						-	-
			 	_		-	-
			<u> </u>				

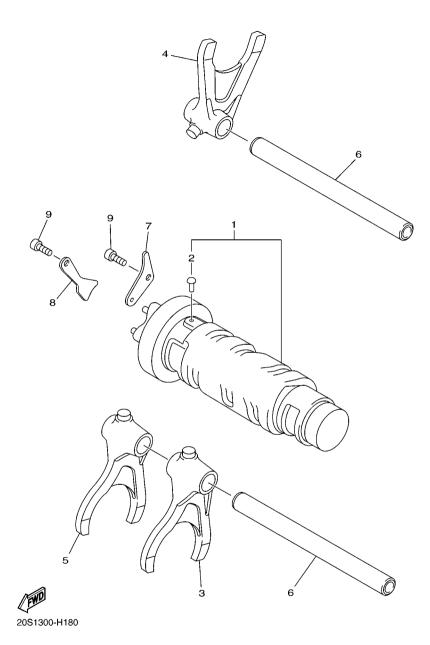


FIG. 18 SHIFT CAM & FORK

FIG	FIG. 18 SHIFT CAM & FORK									
REF NO.	PART NO.	DESCRIPTION	B791				REMARKS			
1	20S-18540-00	SHIFT CAM ASSY	1							
2	136–18542–00	.POINT, NEUTRAL	1							
3	20S-18511-00	FORK, SHIFT 1	1							
4	20S-18512-00	FORK, SHIFT 2	1							
5	20S-18513-00	FORK, SHIFT 3	1							
- - 6	20S-18535-00	BAR, SHIFT FORK GUIDE 2	2	-	- -	† –				
7	2C0-18536-00	STOPPER, SHIFT BAR	1							
8	2C0-18562-00	PLATE, STOPPER 2	1							
9	90110-06182	BOLT, HEXAGON SOCKET HEAD	2							
					- -	† -				
			-	-		+ -				
				-	-	 				
				-	-	 				
			1			1	L			

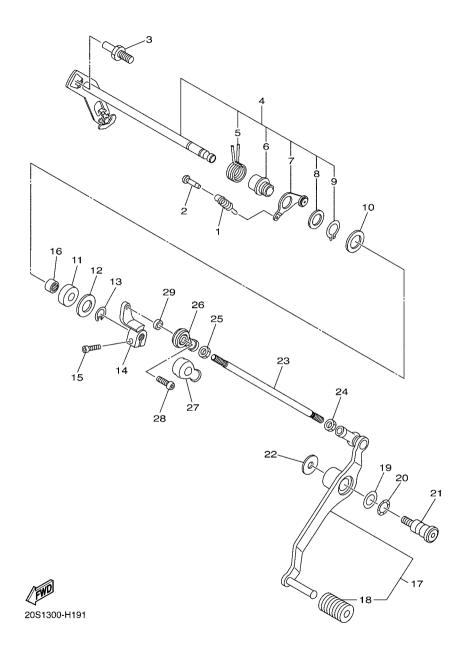


FIG. 19 SHIFT SHAFT

- 10	i. 19 Shiri Shi	ni i				,	
REF NO.	PART NO.	DESCRIPTION	B791				REMARKS
1	90506–15005	SPRING, TENSION	1				
2	132-16346-00	HOOK, SPRING	1				
3	1D7-18127-00	STOPPER, SCREW	1				
4	20S-18101-02	SHIFT SHAFT ASSY	1				
5	90508-32141	.SPRING, TORSION	1				
6	2C0-18175-00	SPACER	1		- -	† -	
7	20S-18140-00	.STOPPER LEVER ASSY	1				
8	90201-177G4	.WASHER, PLATE	1				
9	99009-17400	.CIRCLIP	1				
10	90201-127E1	WASHER, PLATE	1				
11	93102–12106	OIL SEAL (SD 12-22-5 HS)	1		-	† –	
12	90201-12575	WASHER, PLATE	1				
13	99002-10600	CLIP	1				
14	20S-18112-00	ARM, SHIFT	1				
15	91312-06020	BOLT	1				
16	93317–11295	BEARING	1	- -	- -	† –	
17	20S-18110-01	SHIFT PEDAL ASSY	1				
18	5EB-18113-00	.COVER, SHIFT PEDAL	1				
19	90201-12051	WASHER, PLATE	1				
20	90206-12005	WASHER, WAVE	1				
21	4BP-27434-01	BOLT	1	- -	- -	† –	
22	90201-08053	WASHER, PLATE	1				
23	3D8-18115-00	ROD, SHIFT	1				
24	90170-06026	NUT	1				
25	95314-06700	NUT	1				
26	5VX-18116-00	JOINT, ROD 1	1	- -	- -	† -	
27	5VX-18154-00	COVER, DUST	1				

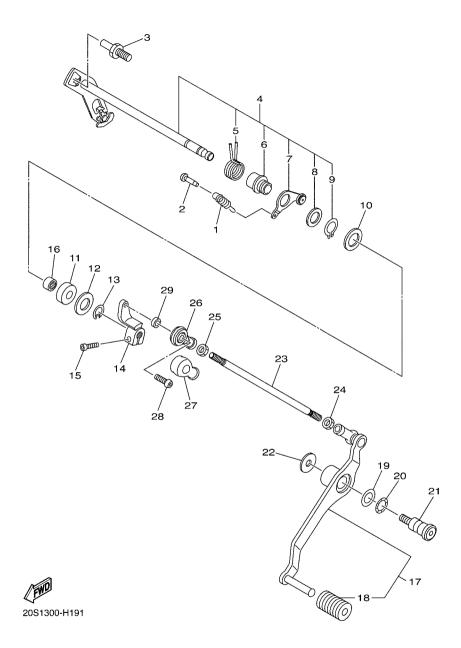


FIG. 19 SHIFT SHAFT

REF NO.	PART NO.	DESCRIPTION	R701	16/0			REMARKS
28	92012-06020	BOLT, BUTTON HEAD		1			
29	90387–06372	COLLAR		1			
						_ + -	
					_	_ + -	
				-		- + -	
					_ -	_	
					_	- + -	

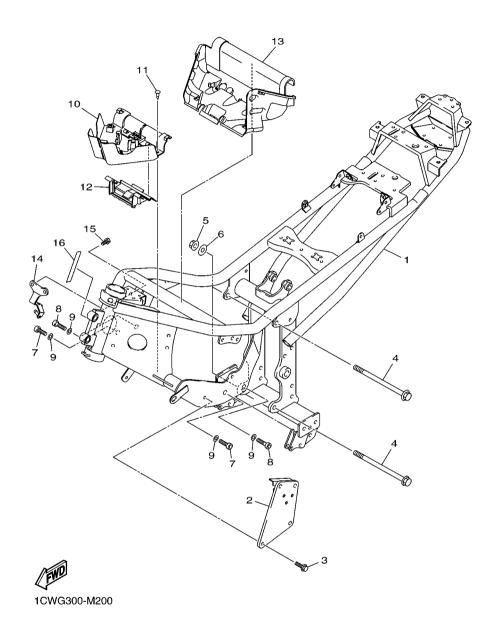


FIG. 20 FRAME

	DESCRIPTION		B791				REMARKS
1CW-21110-60	FRAME COMP.		1				UR FOR DNMN
1CW-21110-00	FRAME COMP.		1				UR FOR BWC1
20S-21136-00	GUSSET		1				
95822-08020	BOLT, FLANGE		4				
90105–10297	BOLT, FLANGE		2				
90179–10658	NUT		2	- -			
90201-10051	WASHER, PLATE		2				
91312-10035	BOLT		2				
91312–10045	BOLT		2				
90201-10030	WASHER, PLATE		4				
20S-2117N-00	COVER 3		1			-	
90269-07007	RIVET		2				
20S-2117R-00	COVER 4		1				
20S-2117T-00	COVER 5		1				
20S-21249-00	BRACKET		1				
95802-06010	BOLT, FLANGE		2				
3D8-2117G-00	PROTECTOR		1				
						 	
	1CW-21110-60	PART NO. DESCRIPTION 1CW-21110-60 FRAME COMP. 1CW-21110-00 FRAME COMP. 20S-21136-00 GUSSET 95822-08020 BOLT, FLANGE 90105-10297 BOLT, FLANGE	PART NO. DESCRIPTION 1CW-21110-60 FRAME COMP. 1CW-21110-00 FRAME COMP. 20S-21136-00 GUSSET 95822-08020 BOLT, FLANGE 90105-10297 BOLT, FLANGE	PART NO. DESCRIPTION 1CW-21110-60 FRAME COMP. 1CW-21110-00 FRAME COMP. 20S-21136-00 GUSSET 95822-08020 BOLT, FLANGE 90105-10297 BOLT, FLANGE 90179-10658 NUT 90201-10051 WASHER, PLATE 91312-10035 BOLT 90201-10030 WASHER, PLATE 4 4 20S-2117N-00 COVER 3 1 1 20S-2117R-00 COVER 4 20S-2117T-00 COVER 5 1 1 95802-06010 BOLT, FLANGE	PART NO. DESCRIPTION 1CW-21110-60 FRAME COMP. 1 1CW-21110-00 FRAME COMP. 1 20S-21136-00 GUSSET 1 95822-08020 BOLT, FLANGE 4 90105-10297 BOLT, FLANGE 2 90179-10658 NUT 2 90201-10051 WASHER, PLATE 2 91312-10035 BOLT 2 90201-10030 WASHER, PLATE 4 20S-2117N-00 COVER 3 1 90269-07007 RIVET 2 20S-2117R-00 COVER 4 1 20S-2117T-00 COVER 5 1 20S-21249-00 BRACKET 1 95802-06010 BOLT, FLANGE 2	DESCRIPTION PART NO. DESCRIPTION PART NO. DESCRIPTION PART DESCRIPTION DESCRIPTION	DESCRIPTION COVER 3 1 1 1 1 1 1 1 1 1

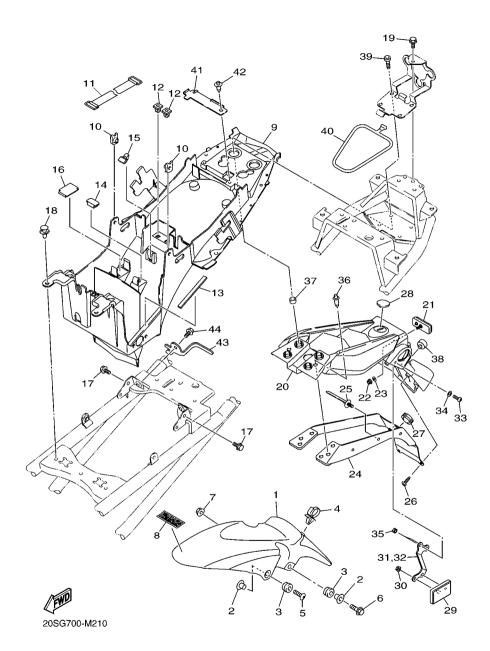


FIG. 21 FENDER

REF NO.	PART NO.	DESCRIPTION	B791		REMARKS
1	5VX-21511-A0-P0	FENDER, FRONT	1		UR MBL2 FOR DNMN
	5VX-21511-A0-P4	FENDER, FRONT	1		UR FOR BWC1
2	90387-065J6	COLLAR	4		
3	90480-12072	GROMMET	4		
4	90464-18002	CLAMP	1		
5	90110-06202	BOLT, HEXAGON SOCKET HEAD		- - + -	
6	95024-06030	BOLT, FLG.(SMALL HEAD)	2		
7	95702-06500	NUT, FLANGE	2		
8	5XC-2153E-50	EMBLEM, YAMAHA	1		UR FOR DNMN
	3WF-2153E-40	EMBLEM, YAMAHA	1		UR FOR BWC1
9	20S-21611-00	FENDER, REAR		- - + -	
10	90183-06053	NUT, SPRING	2		
11	120-82131-00	BAND, BATTERY	1		
12	90480-07003	GROMMET	2		
13	5JW-2174X-00	DAMPER	1		
14	20S-216A2-00	SEAL, 2		- - + -	
15	20S-216A3-00	SEAL, 3	1		
16	20S-216A4-00	SEAL, 4	1		
17	95802-06012	BOLT, FLANGE	2		
18	90269-07010	RIVET	2		
19	95822–06010	BOLT, FLANGE		- - + -	
20	20S-21629-10	GUARD, MUD	1		
21	3Y6-85130-02	REAR REFLECTOR ASSY	1		
22	95602-05100	NUT, U	1		
23	90201-05043	WASHER, PLATE	1		
24	20S-21688-01	BRACKET, REAR STAY		- - + -	
25	90464-31001	CLAMP	3		

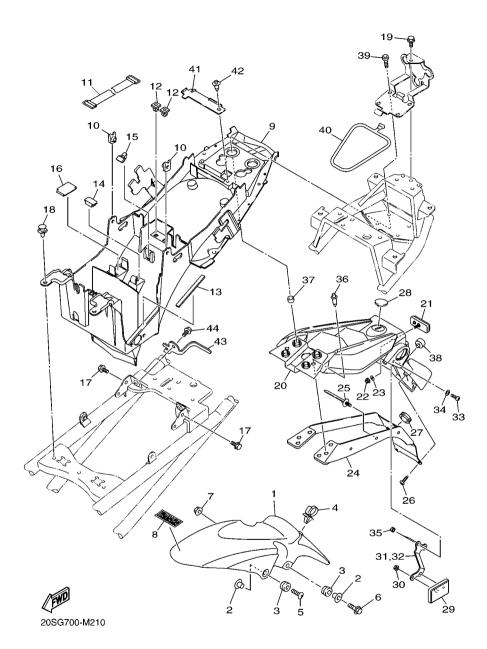


FIG. 21 FENDER

FIG	. 21 FENDER					
REF.	PART NO.	DESCRIPTION	B791			REMARKS
26	90160-05012	SCREW, ROUND TAPPING	4			
27	90480-23345	GROMMET	1			
28	4KN-2836B-10	TUNING FORK MARK	1			
29	5SL-85110-00	REFLECTOR ASSY	2			
30	95602-05200	NUT, SELF-LOCKING	2			
31	36P-2164F-00	STAY 1	1	 -	 	
32	36P-2164G-00	STAY 2	1			
33	98502-04012	SCREW, PAN HEAD	4			
34	92902-04600	WASHER, PLATE	4			
35	95602-04100	NUT, U	4			
36	90269-07001	RIVET	2	 -	 	
37	90387-06232	COLLAR	4			
38	5JW-24741-00	PAD, SEAT	1			
39	91312-08025	BOLT	4			
40	3YX-21376-00	BAND, TOOL	1			
41	20S-21677-01	PLATE, FITTING 3	1	 	† –	
42	90269-06008	RIVET	1			
43	20S-2115J-01	BRACKET, HELMET HANGER	1			
44	95822-06012	BOLT, FLANGE	1			
				 	† –	
			-	 -	 	

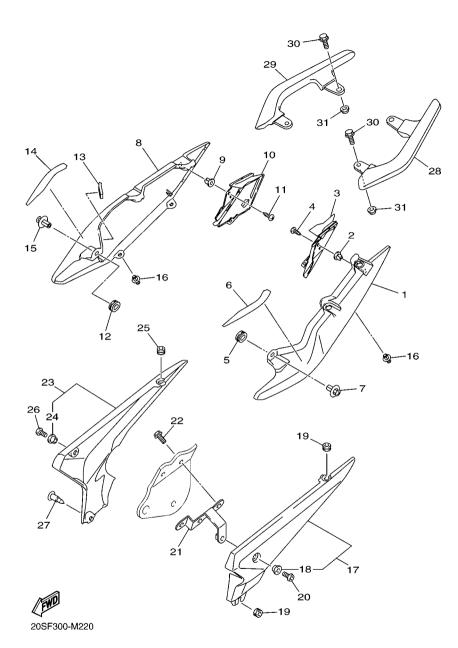


FIG. 22 SIDE COVER

REF NO.	PART NO.	DESCRIPTION	B791	REMARKS
1	20S-21711-00-PD	COVER, SIDE 1	1	UR FOR DNMN
	20S-21711-00-P5	COVER, SIDE 1	1	UR FOR BWC1
2	90480-08005	GROMMET	1	
3	20S-2163A-10	COVER, REAR FENDER 1	1	
4	97702–50014	SCREW, TAPPING	1	
5	5PW-2174X-00	DAMPER		-
6	20S-21732-00	SEAL 1	1	
7	90269-07076	RIVET	1	
8	20S-21721-00-PD	COVER, SIDE 2	1	UR FOR DNMN
	20S-21721-00-P5	COVER, SIDE 2	1	UR FOR BWC1
9	90480-08005	GROMMET		-
10	20S-2163E-10	COVER, REAR FENDER 2	1	
11	97702–50014	SCREW, TAPPING	1	
12	5PW-2174X-00	DAMPER	1	
13	4C8-24182-00	DAMPER, LOCATING 2	1	
14	20S-21735-00	SEAL 2		-
15	90269-07076	RIVET	1	
16	90269-07077	RIVET	4	
17	20S-21730-00	SIDE COVER ASSY 3	1	
18	90387-06130	.COLLAR	1	
19	90480–10334	GROMMET		-
20	90111-06038	BOLT,HEX. SOCKET BUTTON	1	
21	20S-2172U-00	BRKT 7	1	
22	95802-06012	BOLT, FLANGE	2	
23	20S-21740-00	SIDE COVER ASSY 4	1	
24	90387–06130	.COLLAR		-
25	90480-10334	GROMMET	1	

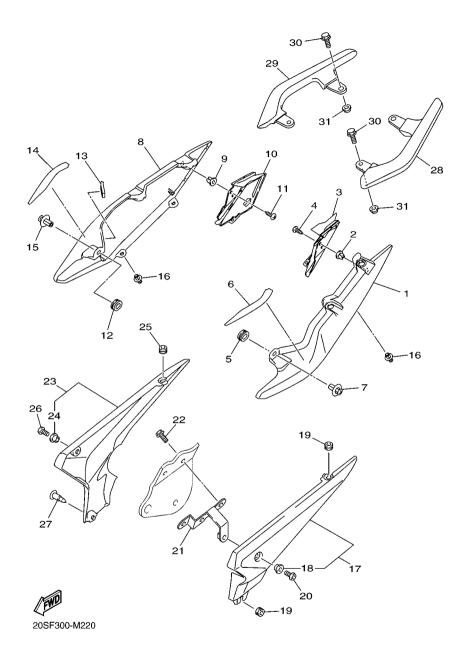


FIG. 22 SIDE COVER

	. ZZ SIDE COV	/Ln				1		
REF. NO.	PART NO.	DESCRIPTION		B791				REMARKS
26	90111-06038	BOLT,HEX. SOCKET BUTTON		1				
27	90269-07008	RIVET		1				
28	20S-2474A-10	ASSIST, GRIP		1				
29	20S-2474W-10	ASSIST,GRIP 2		1				
30	92017-08025	BOLT, BUTTON HEAD		4				
31	90387–08089	COLLAR		4	-		-	
					. –		-	
					L _	l		
					- -		- -	

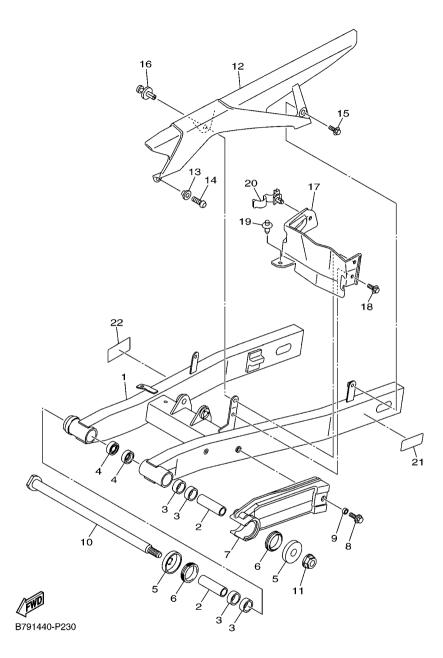


FIG. 23 REAR ARM

FIG	. 23 REAR AR	IVI						
REF NO.	PART NO.	DESCRIPTION	B791			RE	MARK	S
1	20S-22110-30	REAR ARM COMP.	1					
2	5VK-22124-00	BUSH 2	2					
3	93317–22262	BEARING	4					
4	93106–22019	OIL SEAL (DC 22-28-8)	2					
5	30X-2219X-00	COVER	2					
6	93108–35004	OIL SEAL (35-41-8)	2	-	 - †	-		
7	20S-22151-00	SEAL, GUARD	1					
8	90119-06147	BOLT, WITH WASHER	1					
9	90387-06372	COLLAR	1					
10	1AE-22141-01	SHAFT, PIVOT	1					
11	90185–14012	NUT, SELF-LOCKING	1	-	 - †	-		
12	20S-22311-00	CASE, CHAIN	1					
13	90387-06130	COLLAR	1					
14	92012-06020	BOLT, BUTTON HEAD	1					
15	90119-06155	BOLT, WITH WASHER	1					
16	90269-07076	RIVET	1	-	 - †	-		
17	20S-22325-01	COVER, DUST	1					
18	90119-06155	BOLT, WITH WASHER	1					
19	90269-08001	RIVET	1					
20	90464-16011	CLAMP	1					
21	3XW-21668-A1	LABEL, TIRE	1	-	 - †	-		
22	3XL-F178A-00	LABEL	1					
				-	 - +	-		
			1					

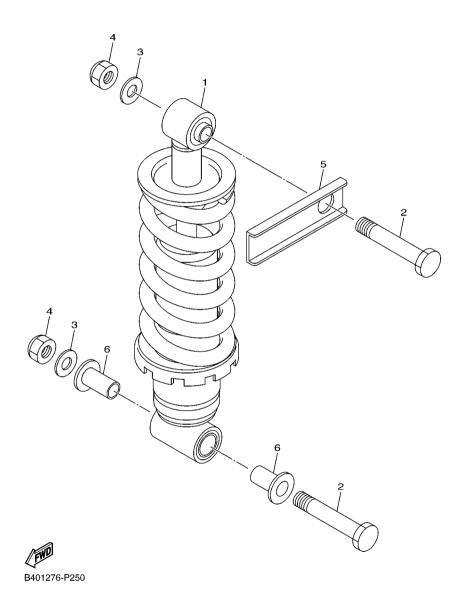


FIG. 24 REAR SUSPENSION

	. 24 HEAH OU					_		
REF NO.		DESCRIPTION		B791				REMARKS
1	B40-22210-00	SHOCK ABSORBER ASSY, REAR		1				
2	90109-125F1	BOLT		2				
3	90201-12050	WASHER, PLATE		2				
4	95612-12100	NUT, U		2				
5	20S-22243-00	WASHER 1		1				
- - 6	90387–123X6	COLLAR		2	-		-	
					- -		-	
					- -		-	. – – – – – – – .
				_	- -		- -	

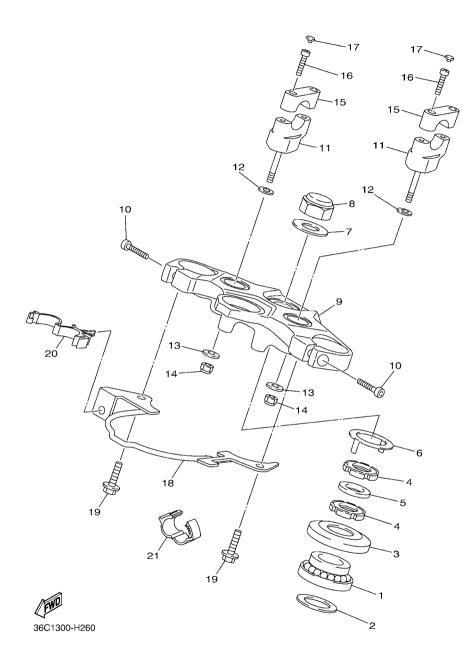


FIG. 25 STEERING

FIG	IG. 25 STEERING						
REF NO.	PART NO.	DESCRIPTION	B791			REMARKS	
1	93399–99931	BEARING	1				
2	90202–24190	WASHER, PLATE	1				
3	1W1-23416-00	COVER, BALL RACE 2	1				
4	90179-25004	NUT	2				
5	90202–26142	WASHER, PLATE	1				
6	26H-23418-01	WASHER, SPECIAL	1	-	-	† -	
7	90201–22018	WASHER, PLATE	1				
8	90176-22081	NUT, CROWN	1				
9	20S-W2341-30	CROWN, HANDLE	1				
10	91312-08030	BOLT	2				
11	20S-23442-20	HOLDER, HANDLE LOWER	2	- -	-	† -	
12	92902-10200	WASHER	2				
13	90201-10141	WASHER, PLATE	2				
14	95602-10100	NUT, U	2				
15	4H7-23441-01-P6	HOLDER, HANDLE UPPER	2			MBL2	
16	91312–08030	BOLT	4		-	+-	
17	90338-06004	PLUG	4				
18	36C-23318-00	HOLDER, CABLE 1	1				
19	95802-06012	BOLT, FLANGE	2				
20	90464-16006	CLAMP	1				
21	90464–16003	CLAMP	1	-	-	+-	
					l		

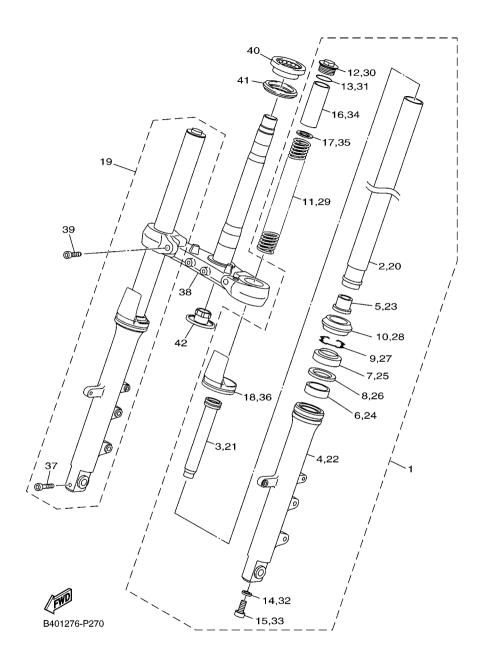


FIG. 26 FRONT FORK

REF		DECODINE CO.	1-1	DEM. 2.72
NO.	PART NO.	DESCRIPTION	B791	REMARKS
1	B40-23102-00	FRONT FORK ASSY (L.H)	1	
2	B40-23110-00	.INNER TUBE COMP.1	1	
3	B40-23170-00	.CYLINDER COMP., FRONT FORK	1	
4	B40-23126-00	.TUBE, OUTER (L.H)	1	
5	4YR-23173-00	.SPINDLE, TAPER	1	(KYB)
6	4FM-23125-40	.METAL, SLIDE 1	-1 - -	-
7	4EB-23145-01	.OIL SEAL	1	
8	36Y-23146-10	.WASHER, OIL SEAL	1	
9	26H-23156-00	.RING, SNAP	1	
10	4EB-23144-00	.SEAL, DUST	1	
11	B40-23141-00	.SPRING, FRONT FORK		-
12	1D0-23111-00	.BOLT, CAP	1	
13	43F-23188-10	.O-RING	1	
14	509-23158-L0	.GASKET	1	(KYB)
15	278-23181-50	.BOLT, HEXAGON SOCKET HEAD	1	
16	4DW-23118-40	SPACER		-
17	3EN-23149-50	.WASHER, SPRING UPPER	1	
18	4PU-2331G-00	.COVER	1	
19	B40-23103-00	FRONT FORK ASSY (R.H)	1	
20	B40-23110-00	.INNER TUBE COMP.1	1	
21	B40-23170-00	.CYLINDER COMP., FRONT FORK		-
22	B40-23136-00	.TUBE, OUTER	1	
23	4YR-23173-00	.SPINDLE, TAPER	1	(KYB)
24	4FM-23125-40	.METAL, SLIDE 1	1	
25	4EB-23145-01	.OIL SEAL	1	
<u>_</u> 26	36Y-23146-10	.WASHER, OIL SEAL		-
27	26H-23156-00	.RING, SNAP	1	

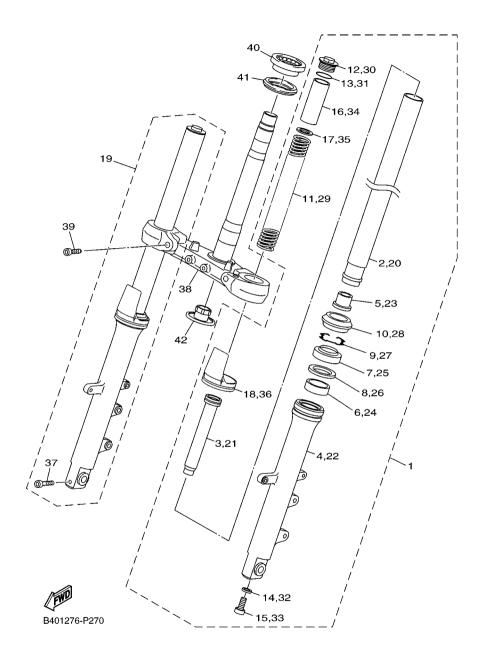


FIG. 26 FRONT FORK

riu	IG. 26 FRONTFORK						
REF.	PART NO.	DESCRIPTION	B791				REMARKS
28	4EB-23144-00	.SEAL, DUST	1				
29	B40-23141-00	.SPRING, FRONT FORK	1				
30	1D0-23111-00	.BOLT, CAP	1				
31	43F-23188-10	.O-RING	1				
32	509-23158-L0	.GASKET	1				(KYB)
33	278–23181–50	BOLT, HEXAGON SOCKET HEAD	- - 1	1	-	† –	
34	4DW-23118-40	.SPACER	1				
35	3EN-23149-50	.WASHER, SPRING UPPER	1				
36	4PU-2331G-00	.COVER	1				
37	91314-08040	.BOLT, HEXAGON SOCKET HEAD	1				
38	B40-23340-00	UNDER BRACKET COMP.	- - 1	1	-	† –	
39	91312-10025	BOLT	2				
40	93399-99932	BEARING	1				
41	3FV-23462-00	SEAL, STEERING	1				
42	4KM-23123-01	COVER, UNDER 1	1				
			- -	1	-	 	
			-	 	-	 	
			-	 	-	 	

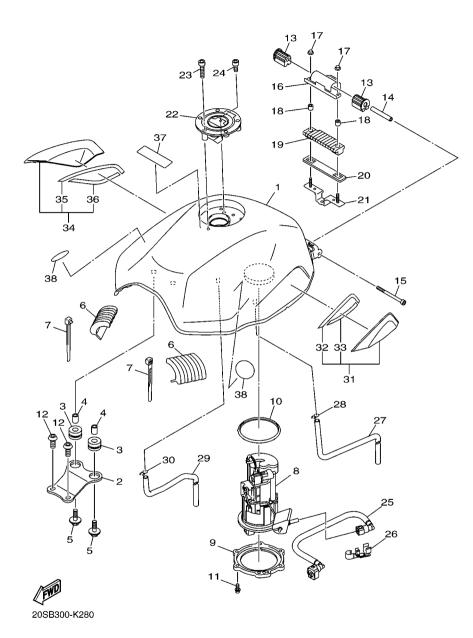


FIG. 27 FUEL TANK

	. Zi TOLL IAI			
REF NO.	PART NO.	DESCRIPTION	B791	REMARKS
1	20S-YK241-00-PB	FUEL TANK COMP.	1	UR FOR DNMN
	20S-YK241-00-P3	FUEL TANK COMP.	1	UR FOR BWC1
2	20S-24191-00	BRACKET, FUEL TANK 1	1	
3	90480-16010	GROMMET	2	
4	90387-06068	COLLAR	2	
5	90119-06264	BOLT, WITH WASHER		† -
6	20S-24183-00	DAMPER, LOCATING 3	2	
7	90465-15011	CLAMP	4	
8	20S-13907-10	FUEL PUMP COMP.	1	
9	13S-24491-00	BRACKET, FUEL PUMP	1	
10	19B-24486-01	O-RING		† -
11	90110-05028	BOLT, HEXAGON SOCKET HEAD	6	
12	90111-06127	BOLT,HEX. SOCKET BUTTON	2	
13	5VX-24181-00	DAMPER, LOCATING 1	2	
14	90387-061W6	COLLAR	1	
15	91312–06090	BOLT		+-
16	20S-2413Y-00	BRACKET, TANK FITTING	1	
17	95702-06500	NUT, FLANGE	2	
18	90387-06299	COLLAR	2	
19	20S-24181-00	DAMPER, LOCATING 1	1	
20	20S-2414H-00	DAMPER, PLATE 1		+-
21	20S-21296-00	NUT	1	
22	39P-24602-10	CAP ASSY	1	
23	90110-05112	BOLT, HEXAGON SOCKET HEAD	3	
24	91317–05010	BOLT	1	
25	5VX-13971-00	PIPE, FUEL 1		† -
26	90464-16005	CLAMP	1	

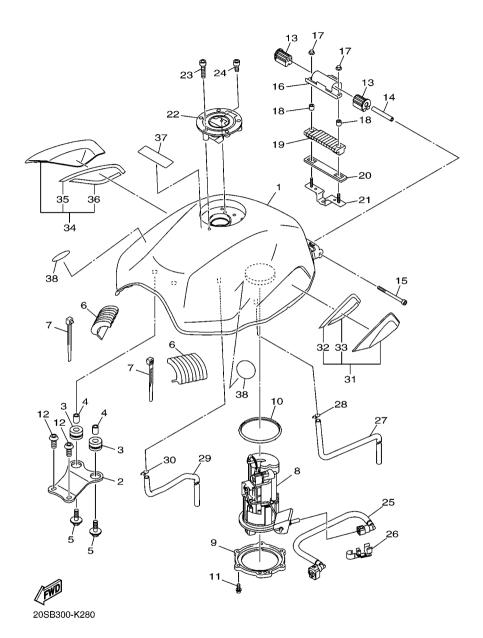


FIG. 27 FUEL TANK

FIG	. 27 FUEL TAI	VK.					
REF NO.	DADT NO	DESCRIPTION	B791				REMARKS
27	90445-106J2	HOSE (L650)	1				
28	90467-090A2	CLIP	1				
29	90445-106J2	HOSE (L650)	1				
30	90467-090A2	CLIP	1				
31	20S-24106-01	TANK SIDE COVER ASSY 1	1				
32	20S-2173T-10	.TAPE 1	1	-		+-	
33	20S-2173T-20	.TAPE 1	1				
34	20S-24108-01	TANK SIDE COVER ASSY 2	1				
35	20S-2173U-10	.TAPE 2	1				
36	20S-2173U-20	.TAPE 2	1				
37	1CA-21568-00	LABEL, WARNING	1		- -	† -	
38	5JW-2413B-00	EMBLEM	2				
				-	-	+ -	
				-		+-	
			 	_	_	-	

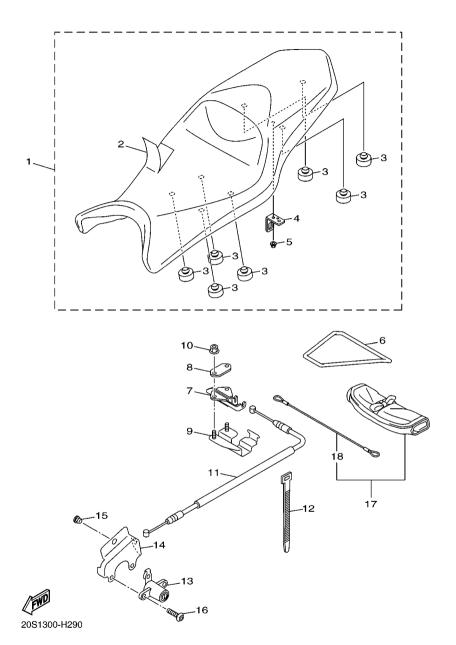


FIG. 28 SEAT

FIG	. 28 51	EAI								
REF NO.	PAF	RT NO.	DESCRIPTION	B791				REM	ARKS	
1	20S-24730) - 20	DOUBLE SEAT ASSY	1						
2	20S-2470F	- 20	.SEAT COVER COMP.	1						
3	371–27114	-00	.STOPPER, MAIN STAND	7						
4	4NK-24728	3–00	.BRACKET, SEAT	1						
5	95702-065	00	.NUT, FLANGE	1						
6	3YX-21376	6-00	BAND, TOOL	1	-		- -			
7	50W-24780	0–01	SEAT LOCK ASSY	1						
8	20S-24792	2-00	PLATE	1						
9	20S-2478X	(-00	BRACKET, SEAT LOCK	1						
10	95702-065	00	NUT, FLANGE	2						
11	20S-2478E	E-00	CABLE, SEAT LOCK	1	-		+ -		. – – -	
12	90465-13N	118	CLAMP	1						
13	2TV-W247	0-00	ROTOR SET	1						
14	20S-2117K	(–00	STAY, LOCK	1						
15	90338-070	43	PLUG	1						
16	90149-060	81	SCREW	2			-			
17	20S-28100)–00	TOOL KIT	1						
18	20S-21308	3–00	.HELMET HANGER	1						
							-			
					-	- -	† -			

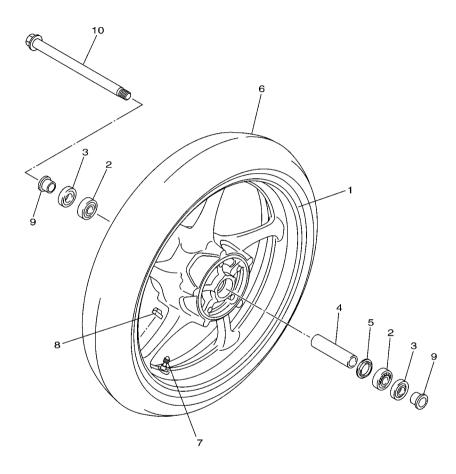




FIG. 29 FRONT WHEEL

FIG	FIG. 29 FRONT WHEEL							
REF NO.	PART NO.	DESCRIPTION		B791				REMARKS
1	20S-25168-00-P2	CAST WHEEL, FRONT		1				UR FOR DNMN
	20S-25168-00-98	CAST WHEEL, FRONT		1				UR FOR BWC1
2	93306–20352	BEARING		2				
3	93102–25017	OIL SEAL		2				
4	20S-25117-00	SPACER, BEARING		1				
5	146–25315–00	FLANGE, SPACER		1	-		-	
6	94112–17103	TIRE(120/70ZR17M/C 58W)		1				DUNLOP
7	93900-00030	VALVE, RIM (TR412)		1				TAIHEIYO
8	5MT-25398-00	BALANCER, WHEEL (10G)		1				UR
	5MT-25398-10	BALANCER, WHEEL (20G)		1				UR
	5MT-25398-20	BALANCER, WHEEL (30G)	-	1	- -			 UR
9	20S-25183-00	COLLAR, WHEEL		2				
10	20S-25181-00	AXLE, WHEEL		1				
			-		-		-	
			-					
		. – – – – – – – – – – –	-	- 4	_			

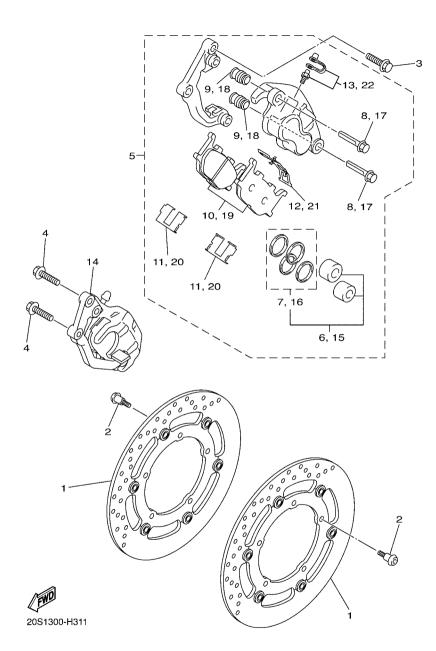


FIG. 30 FRONT BRAKE CALIPER

REF	DADT NO	DECORPTION	-		DEMARKS
NO.	PART NO.	DESCRIPTION	B791		REMARKS
	20S-2581T-00	DISK BRAKE ASSY	2		
2	90109-064G6	BOLT	10		
3	90105–10638	BOLT, FLANGE	2		
4	90105-10638	BOLT, FLANGE	2		
5	5VX-2580T-00	CALIPER ASSY (LEFT)	1		
6	5KS-W0057-00	.PISTON ASSY, CALIPER	- -		
7	4FU-W0047-00	CALIPER SEAL KIT	1		
8	5JW-25914-10	.PIN, SLIDE	2		
9	4TT-25937-00	.BOOT 2	2		
10	5VX-W0045-00	.BRAKE PAD KIT	1		
11	4BP-25919-00	.SUPPORT, PAD			-
12	3YX-25929-00	.SPRING, ANTI RATTLE	1		
13	51L-W0048-00	.BLEED SCREW KIT	1		
14	5VX-2580U-00	CALIPER ASSY (RIGHT)	1		
15	5KS-W0057-00	.PISTON ASSY, CALIPER	1		
16	4FU-W0047-00	CALIPER SEAL KIT	- ₁ - -	- - + -	-
17	5JW-25914-10	.PIN, SLIDE	2		
18	4TT-25937-00	.BOOT 2	2		
19	5VX-W0045-00	.BRAKE PAD KIT	1		
20	4BP-25919-00	.SUPPORT, PAD	2		
 21	3YX-25929-00		- ₁ - -	- - + -	-
	51L-W0048-00	.BLEED SCREW KIT			
	312 110070 00	BLLLD CONEW INI			
			_ _		.

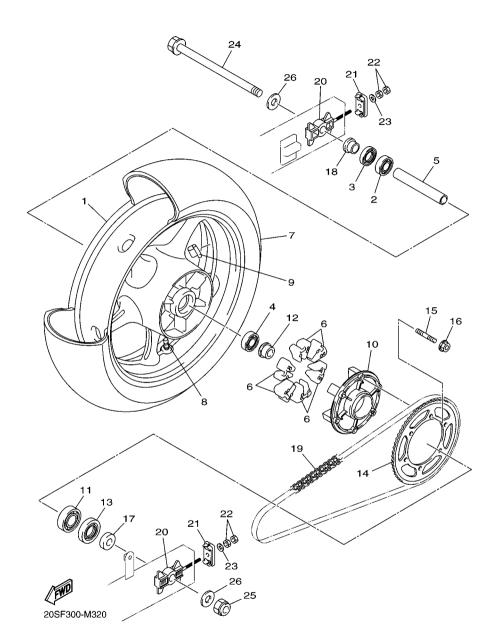


FIG. 31 REAR WHEEL

REF NO.	PART NO.	DESCRIPTION	B791				REMARKS
1	20S-25338-00-P2	CAST WHEEL, REAR	1				UR FOR DNMN
	20S-25338-00-98	CAST WHEEL, REAR	1				UR FOR BWC1
2	93306–30317	BEARING	1				
3	93102–25044	OIL SEAL	1				
4	93306–30317	BEARING	1				
5	20S-25317-00	SPACER, BEARING		-	-		
6	20S-25364-00	DAMPER	6				
7	94116–17019	TIRE (160/60ZR17M/C 69W)	1				DUNLOP
8	93900-00030	VALVE, RIM (TR412)	1				TAIHEIYO
9	5MT-25398-00	BALANCER, WHEEL (10G)	1				UR
	5MT-25398-10	BALANCER, WHEEL (20G)		- -		-	 UR
	5MT-25398-20	BALANCER, WHEEL (30G)	1				UR
10	20S-25366-00	CLUTCH, HUB	1				
11	93306–20659	BEARING	1				
12	20S-25383-00	COLLAR, WHEEL	1				
13	93106–40041	OIL SEAL		-	-		
14	20S-25446-00	SPROCKET, DRIVEN (46T)	1				
15	90116-10048	BOLT, STUD	6				
16	95602-10200	NUT, U FLANGE	6				
17	20S-25377-00	COLLAR, WHEEL	1				
18	20S-25183-00	COLLAR, WHEEL	1	-	-		
19	94582–37118	CHAIN (DID520VM3-118 L)	1				
20	1UF-25388-02	PULLER, CHAIN 1	2				
21	1UF-22174-10	END 1	2				
22	95302-08600	NUT	4				
23	92902-08600	WASHER, PLATE	2	 	-	-	
24	20S-25381-01	AXLE, WHEEL	1				

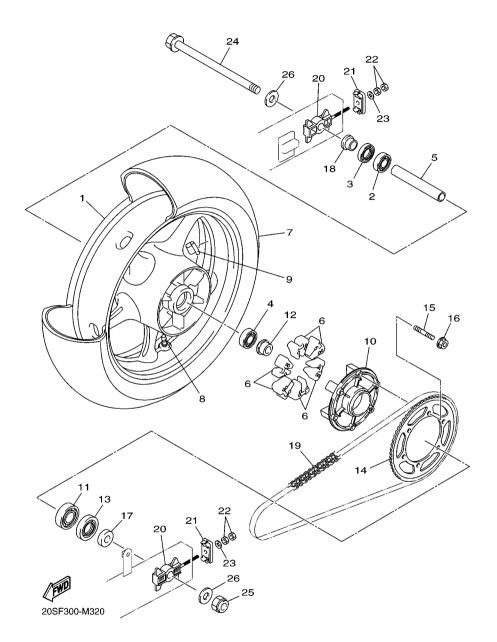


FIG. 31 REAR WHEEL

REF. IO. PART NO.		B791	REMARKS
5 90185–16002	NUT, SELF-LOCKING	1	
90201–17017	WASHER, PLATE	2	

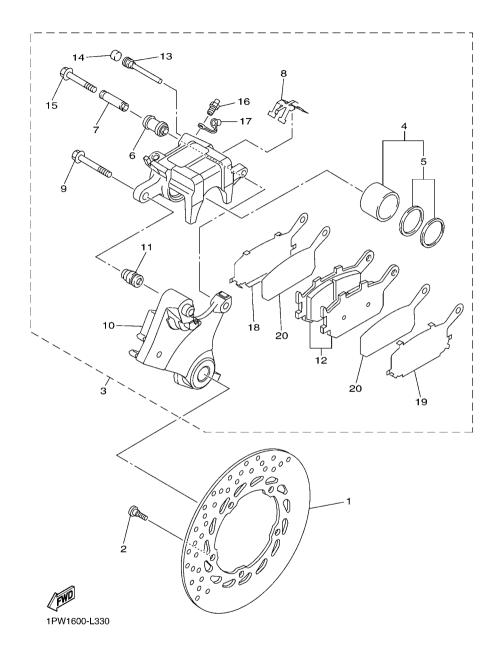


FIG. 32 REAR BRAKE CALIPER

FIG	. 32 REAR BR	AKE CALIPER					
REF NO.	PART NO.	DESCRIPTION	B791				REMARKS
1	20S-2582W-00	DISK, REAR BRAKE 2	1				
2	90109-083G4	BOLT	5				
3	20S-2580W-10	CALIPER ASSY, REAR 2	1				
4	5SL-25802-00	.PISTON ASSY, CALIPER	1				
5	5SL-25803-00	CALIPER SEAL KIT	1				
6	5SL-25917-00	.BOOT, CALIPER	1	-	-	+ -	
7	5SL-25838-00	.SLEEVE, CALIPER	1				
8	5SL-25919-00	.SUPPORT, PAD	1				
9	5SL-25914-00	.PIN, SLIDE	1				
10	20S-25921-60	.BRACKET, SUPPORT	1				
11	3JD-25917-00	BOOT, CALIPER	1	- -	-	 	
12	5VX-25806-00	.BRAKE PAD KIT 2	1				
13	8CR-25924-00	.PIN, PAD	1				
14	5DH-25916-00	.PLUG	1				
15	5SL-25926-00	.BOLT	1				
16	1UY-25824-51	.SCREW, BLEED	1	- -	- -	+ -	
17	1UY-25825-51	.CAP	1				
18	5SL-25827-00	.SHIM, CALIPER	1				
19	5SL-25827-10	.SHIM, CALIPER	1				
20	5SL-25828-01	.SHIM, CALIPER	2				
					- -	+ -	
				- -		+ -	

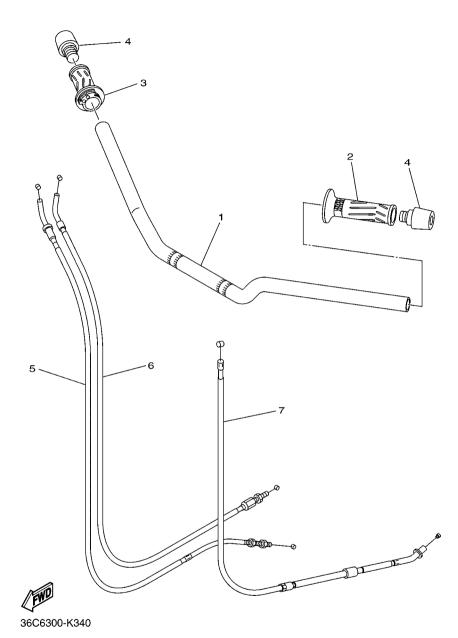


FIG. 33 STEERING HANDLE & CABLE

	a HANDLE & OADLE					1
REF. NO. PART NO.	DESCRIPTION		B791			REMARKS
1 20S-26111-01	HANDLEBAR		1			
2 4YR-26241-02	GRIP (LEFT)		1			
3 4YR-26240-02	GRIP ASSY		1			
4 51J-26246-01	END, GRIP		2			
5 36P-26311-10	CABLE, THROTTLE 1		1			
6 36P-26312-00	CABLE, THROTTLE 2		1		-	-
7 20S-26335-02	CABLE, CLUTCH		1			
			- 4		-	-
. – – – – – – – –					-+	-
		-	- 4	- -	-	

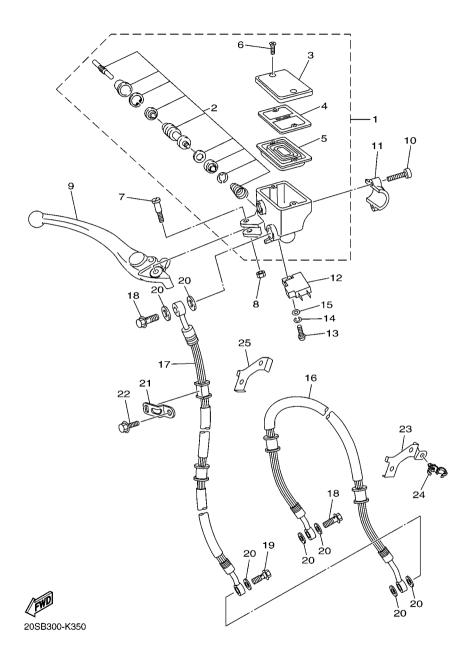


FIG. 34 FRONT MASTER CYLINDER

FIG	. 34 FRONTIN	ASTER CYLINDER		
REF NO.	PART NO.	DESCRIPTION	B791	REMARKS
1	36C-W2587-00	MASTER CYLINDER SUB ASSY	1	
2	2D1-W0041-00	.CYLINDER KIT, MASTER	1	
3	5VS-25852-00	.CAP, RESERVOIR	1	
4	5VS-25855-00	.BUSH,DIAPHRAGM	1	
5	20S-25854-00	.DIAPHRAGM, RESERVOIR	1	
6	5VS-2589H-00	.SCREW		-
7	5VS-2589F-00	BOLT, LEVER	1	
8	95617-06100	NUT, U	1	
9	5VS-83922-00	LEVER 2	1	
10	5VS-26332-00	BOLT	2	
11	5VS-25867-00	BRACKET, MASTER CYLINDER		-
12	4HM-83980-00	FRONT STOP SWITCH ASSY	1	
13	98502-04012	SCREW, PAN HEAD	1	
14	92902-04100	WASHER, SPRING	1	
15	92902-04600	WASHER, PLATE	1	
16	20S-25872-01	HOSE, BRAKE 1		-
17	20S-25873-01	HOSE, BRAKE 2	1	
18	90401–10020	BOLT, UNION	2	
19	90401-10038	BOLT, UNION	1	
20	90430-10005	GASKET	7	
21	5SL-25876-00	HOLDER, BRAKE HOSE 2		-
22	95802-06012	BOLT, FLANGE	1	
23	20S-2537W-00	BRACKET 1	1	
24	90464–18002	CLAMP	3	
25	20S-25876-00	HOLDER, BRAKE HOSE 2	1	
				-

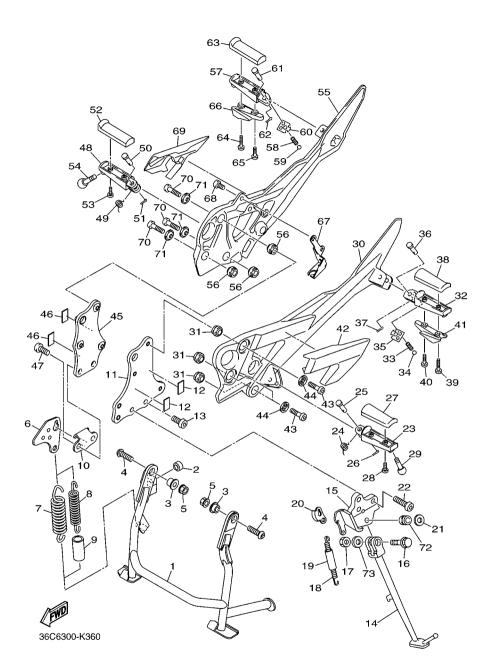


FIG. 35 STAND & FOOTREST

1 10	I. 33 STAND &	FOOTNEST			
REF NO.		DESCRIPTION	B791		REMARKS
1	36C-27111-00	STAND, MAIN	1		
2	36C-27114-00	STOPPER, MAIN STAND	1		
3	5VX-27113-00	COLLAR, MAIN STAND	2		
4	90111-10051	BOLT,HEX. SOCKET BUTTON	2		
5	95702-10500	NUT, FLANGE	2		
6	36C-27115-00	LINK, MAIN STAND	1	- - - -	-
7	90506–50001	SPRING, TENSION	1		
8	90506–26008	SPRING, TENSION	1		
9	90445-170K9	HOSE (L60)	1		
10	36C-27137-00	HOOK, SPRING	1		
11	20S-274A3-00	BRACKET, ADAPTER 1	1	- - - -	-
12	4RR-21485-00	DAMPER, RUBBER 1	2		
13	90111-10044	BOLT,HEX. SOCKET BUTTON	1		
14	20S-27311-00	STAND, SIDE	1		
15	20S-27321-00	BRACKET, SIDE STAND	1		
16	90105–10365	BOLT, FLANGE	1	- - -	
17	90185–10023	NUT, SELF-LOCKING	1		
18	90506–23018	SPRING, TENSION	1		
19	5VX-27351-00	GUIDE, SIDE STAND	1		
20	5VX-27315-00	LINK, SIDE STAND	1		
21	90201–10051	WASHER, PLATE	1	- - -	
22	90111-10046	BOLT,HEX. SOCKET BUTTON	3		
23	4BH-27451-01	FOOTREST	1		
24	90508–20572	SPRING, TORSION	1		
25	91701-08042	PIN	1		
26	91402–25015	PIN, COTTER	1	- - -	
27	4BP-27413-00	COVER, FOOTREST	1		




FIG. 35 STAND & FOOTREST

29	PART NO. 90157–05025	DESCRIPTION SCREW, PAN HEAD	B791			REMARKS
29	90157-05025	SCREW PAN HEAD				
		SOMEW, I ANTICAD	2			
30	90109-08203	BOLT	1			
	20S-27442-00	BRACKET 2	1			
31	5VX-27424-00	DAMPER, FOOTREST 2	3			
32	5RT-27431-00	FOOTREST, REAR 1	1			
33	90501–12743	SPRING, COMPRESSION	1	-	-	† -
34	93501-04011	BALL	1			
35	5VX-27437-00	WASHER, SPECIAL	1			
36	91701-08042	PIN	1			
37	91402–25015	PIN, COTTER	1			
38	4BP-27413-00	COVER, FOOTREST	- ₋	-	-	† -
39	90159–05187	SCREW, WITH WASHER	1			
40	90159-05004	SCREW, WITH WASHER	1			
41	5LV-2741E-01	ARM 2	1			
42	20S-27486-00	COVER 1	1			
43	90110-08220	BOLT, HEXAGON SOCKET HEAD	3	-		+-
44	90209-08295	WASHER	3			
45	20S-274A4-00	BRACKET,ADAPTER 2	1			
46	4RR-21485-00	DAMPER, RUBBER 1	2			
47	90111-10037	BOLT,HEX. SOCKET BUTTON	2			
48	4BH-27461-01	FOOTREST	- ₋	- -	-	† -
49	90508–20572	SPRING, TORSION	1			
50	91701–08042	PIN	1			
51	91402–25015	PIN, COTTER	1			
52	4BP-27413-00	COVER, FOOTREST	1			
53	90157–05025	SCREW, PAN HEAD		- -		+-
54	90109-08203	BOLT	1			




FIG. 35 STAND & FOOTREST

riu	. 35 STAND &	FOOTREST					
REF.	PART NO.	DESCRIPTION	B791				REMARKS
55	20S-27443-00	BRACKET 3	1				
56	5VX-27424-00	DAMPER, FOOTREST 2	3				
57	5RT-27441-00	FOOTREST, REAR 2	1				
58	90501-12743	SPRING, COMPRESSION	1				
59	93501-04011	BALL	1				
60	5VX-27437-00	WASHER, SPECIAL	1	- -	-	 	
61	91701-08042	PIN	1				
62	91402–25015	PIN, COTTER	1				
63	4BP-27413-00	COVER, FOOTREST	1				
64	90159-05187	SCREW, WITH WASHER	1				
65	90159-05004	SCREW, WITH WASHER	1	- -	-	† -	
66	5LV-2741E-01	ARM 2	1				
67	20S-2144G-00	STAY, STOP SWITCH	1				
68	92014-08020	BOLT, BUTTON HEAD	2				
69	20S-27487-00	COVER 2	1				
70	90110-08220	BOLT, HEXAGON SOCKET HEAD	3	- -	-	 	
71	90209-08295	WASHER	3				
72	90387-1003G	COLLAR	1				
73	90201-10035	WASHER, PLATE	1				
				- -	-	 	
			-	- -	-	 	

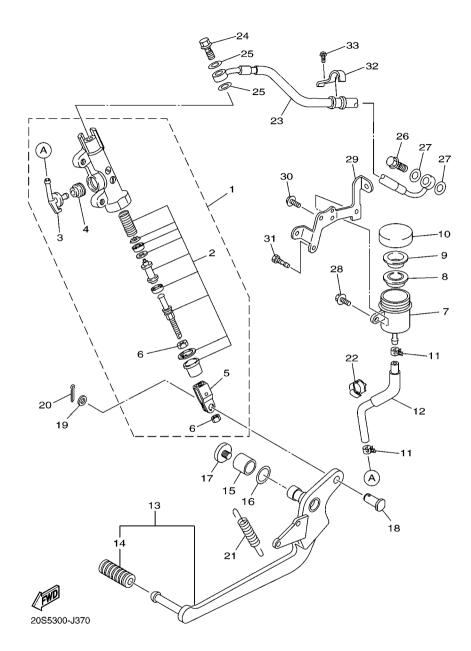


FIG. 36 REAR MASTER CYLINDER

REF							
NO.	PART NO.	DESCRIPTION		6/0			REMARKS
1	2D1-2583V-00	RR. MASTER CYLINDER ASSY.		1			
2	5VX-W0042-51	.CYLINDER KIT, MASTER		1			
3	2D1-2582A-00	.JOINT		1			
4	4BP-2585F-01	.O-RING		1			
5	4BP-27222-02	.JOINT		1			
6	90170-08010	.NUT		2	- -	 -	
7	4P5-25894-00	TANK, RESERVOIR		1			
8	5SL-25854-00	DIAPHRAGM, RESERVOIR		1			
9	5SL-25855-00	BUSH,DIAPHRAGM		1			
10	5SL-25852-00	CAP, RESERVOIR		1			
11	90467–11044	CLIP		2	-	 -	
12	20S-25895-00	HOSE, RESERVOIR		1			
13	20S-27200-01	PEDAL, BRAKE		1			
14	5EB-18113-00	.COVER, SHIFT PEDAL		1			
15	90386–14171	BUSH		1			
16	90206–14086	WASHER, WAVE	-	1 -	-	 -	
17	90110-06249	BOLT, HEXAGON SOCKET HEAD		1			
18	90240-08005	PIN, CLEVIS		1			
19	90201-08066	WASHER, PLATE		1			
20	91402–20012	PIN, COTTER		1			
21	90506–23008	SPRING, TENSION	-	1	-	 -	
22	90464-16003	CLAMP		1			
23	20S-2581K-00	HOSE, BRAKE 5		1			
24	90401–10020	BOLT, UNION		1			
25	90430-10005	GASKET		2			
26	90401–10020	BOLT, UNION	-	1	-	 -	
27	90430-10005	GASKET		2			

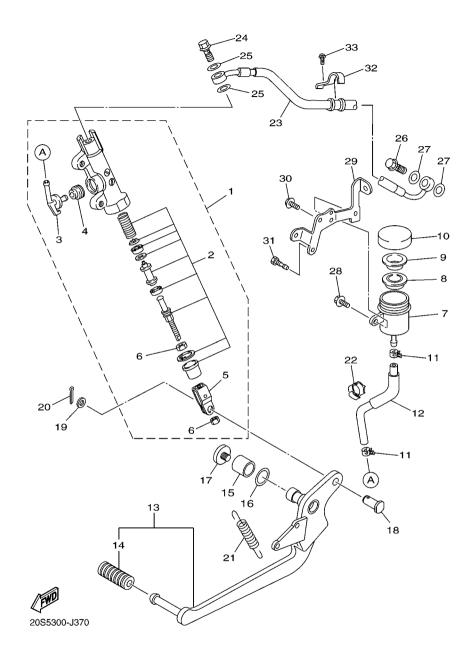


FIG. 36 REAR MASTER CYLINDER

REF.	PART NO.	DESCRIPTION	B791	5			REMARKS
NO. 28	90119–06137	BOLT, WITH WASHER		i 1			
	20S-21228-00	BRACKET, RESERVE TANK		1			
	95802–06012	BOLT, FLANGE		1			
31		SCREW, HEXAGON		1			
		HOLDER, BRAKE HOSE					
	20S-2587A-00 			1 -		_	_
33	95022-06012	BOLI, FLANGE		1			
				7 -		_ † .	
						- +	-
				1_		_	
				1-	-	- †	-

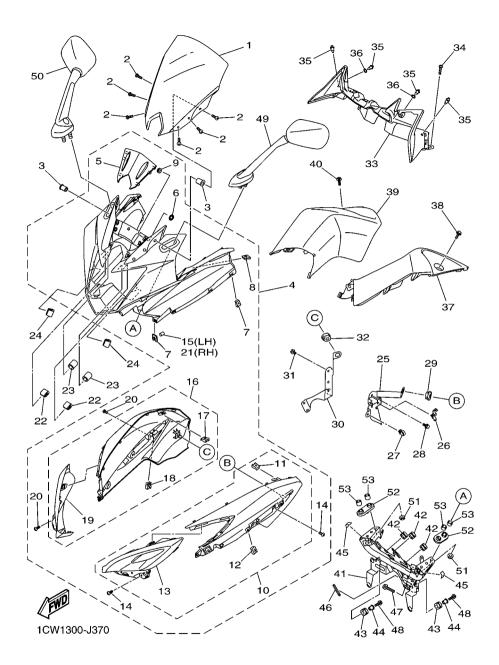


FIG. 37 COWLING 1

	. or oomenic		-					
REF NO.	PART NO.	DESCRIPTION		B791				REMARKS
1	36P-28381-00	WINDSHIELD		1				
2	90150-05023	SCREW, ROUND HEAD		6				
3	90179-05523	NUT		6				
4	36P-W283G-30-P7	BODY, FRONT UPPER 1		1				UR FOR DNMN
	36P-W283G-30-P3	BODY, FRONT UPPER 1		1				UR FOR BWC1
5	36P-83559-00	.COVER, METER		1	-		-	
6	90183-05M02	.NUT, SPRING		4				
7	90183-05042	.NUT, SPRING		8				
8	90183-05076	.NUT, SPRING		2				
9	5SL-84753-00	.DAMPER		4				
10	36P-2830N-01	.BOX SUB ASSY		1	- -		-	
11	90183-05076	NUT, SPRING		1				
12	90183-05008	NUT, SPRING		3				
13	36P-2837N-00	GRILL, AIR INTAKE 1		1				
14	97702–50016	.SCREW, TAPPING		4				
1 <u>5</u>	90445-070K7	HOSE (L10)		2	-		-	
16	36P-2830R-01	.BOX SUB ASSY		1				
17	90183-05076	NUT, SPRING		1				
18	90183-05008	NUT, SPRING		3				
19	36P-2837R-00	GRILL, AIR INTAKE 2		1				
<u>-</u> 20	97702–50016	.SCREW, TAPPING		4	- -		-	
21	90445-070K7	.HOSE (L10)		2				
22	20S-28376-00	TRIM		2				
23	90445-05003	HOSE		2				
24	1FK-2171M-00	MOLE, SIDE COVER 2		2				
<u>-</u> 25	36P-2172R-01	BRACKET 5		1	-		-	
26	90464–16006	CLAMP		1				
_								

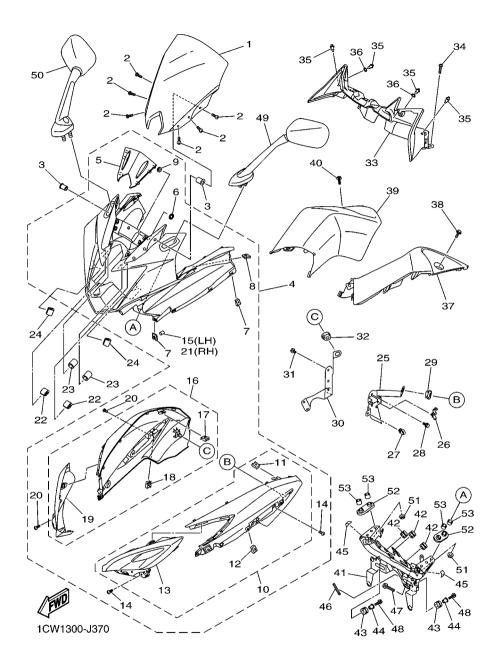


FIG. 37 COWLING 1

110	i. 37 COWLING	4 1		
REF NO.	PART NO.	DESCRIPTION	B791	REMARKS
27	90464–15157	CLAMP	1	
28	95802-06012	BOLT, FLANGE	2	
29	90480-01558	GROMMET	1	
30	36P-2172T-01	BRKT 6	1	
31	95802-06012	BOLT, FLANGE	2	
32	90480-01558	GROMMET	1	 -
33	36P-2836K-00	PANEL, INNER 1	1	
34	90111-05034	BOLT,HEX. SOCKET BUTTON	2	
35	90269-06008	RIVET	4	
36	90202-06004	WASHER, PLATE	2	
37	36P-2836L-00	PANEL, INNER 2	1	 -
38	90111-05034	BOLT,HEX. SOCKET BUTTON	1	
39	36P-2836M-00	PANEL, INNER 3	1	
40	90111-05034	BOLT,HEX. SOCKET BUTTON	1	
41	36P-28356-01	STAY 1	1	
42	3C3-83513-00	DAMPER	3	 -
43	90480-14004	GROMMET	4	
44	90387-07391	COLLAR	4	
45	36P-2837J-00	DAMPER 5	2	
46	2\$3-28348-00	MOLE 4	1	
47	95822-08035	BOLT, FLANGE	2	 -
48	95822-06025	BOLT, FLANGE	4	
49	36P-26280-00	REAR VIEW MIRROR ASSY (LEFT)	1	
50	36P-26290-00	REAR VIEW MIRROR ASSY (RIGHT)	1	
51	95702-06500	NUT, FLANGE	4	
52	3C3-26298-00	PLATE, MIRROR FITTING 1	2	 -
53	90387-064T3	COLLAR	4	

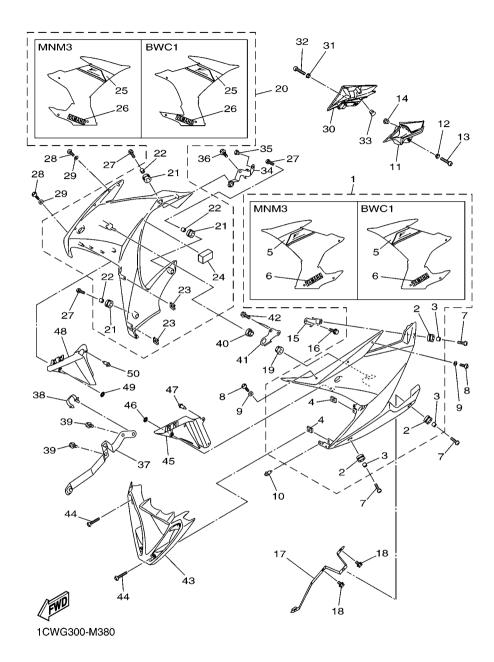


FIG. 38 COWLING 2

- 10	i. 36 COVILING	1 <u> </u>			
REF NO.	PART NO.	DESCRIPTION	B791		REMARKS
1	36P-W283U-60-P5	PANEL ASSY 1	1		UR MBL2 FOR DNMN
	36P-W283U-30-P3	PANEL ASSY 1	1		UR FOR BWC1
2	90480-14003	.GROMMET	3		
3	90387-06260	.COLLAR	3		
4	90183-05076	.NUT, SPRING	2		
5	1CW-28391-40	.GRAPHIC 1	1	- - -	UR FOR DNMN
	1CW-28391-30	.GRAPHIC 1	1		UR FOR BWC1
6	36P-2153B-00	.EMBLEM, YAMAHA	1		UR FOR DNMN
	99244-00180	.EMBLEM, YAMAHA	1		UR FOR BWC1
7	90149-06302	SCREW	3		
8	90111–05007	BOLT, HEX. SOCKET BUTTON	3	- - -	
9	90202-05180	WASHER, PLATE	3		
10	90269-06008	RIVET	1		
11	36P-2171N-00	MOLE, SIDE COVER 3	1		
12	90387-06130	COLLAR	1		
13	90149–06302	SCREW	1	- - -	
14	90338-07043	PLUG	1		
15	36P-2833A-00	BRACKET 7	1		
16	95802-06014	BOLT, FLANGE	1		
17	36P-2836A-01	BRACKET 1	1		
18	90109-060E9	BOLT	2	- - -	
19	90480-01558	GROMMET	1		
20	36P-W283V-60-P5	PANEL ASSY 2	1		UR MBL2 FOR DNMN
	36P-W283V-30-P3	PANEL ASSY 2	1		UR FOR BWC1
21	90480-14003	.GROMMET	3		
22	90387–06260	.COLLAR	3	- - -	-
23	90183-05076	.NUT, SPRING	2		

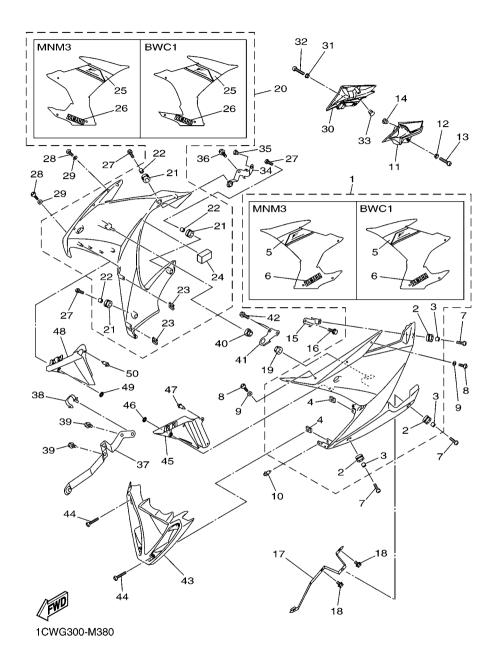


FIG. 38 COWLING 2

1 10	. 36 COWLING	A					
REF NO.	PART NO.	DESCRIPTION	B791				REMARKS
24	2C0-2162G-00	.PLATE 1	1				
25	1CW-28392-40	.GRAPHIC 2	1				UR FOR DNMN
	1CW-28392-30	.GRAPHIC 2	1				UR FOR BWC1
26	36P-2153B-00	.EMBLEM, YAMAHA	1				UR FOR DNMN
	99244-00180	.EMBLEM, YAMAHA	1				UR FOR BWC1
27	90149-06302	SCREW	3	-			
28	90111-05007	BOLT,HEX. SOCKET BUTTON	3				
29	90202-05180	WASHER, PLATE	3				
30	36P-2171R-00	MOLE, SIDE COVER 4	1				
31	90387-06130	COLLAR	1				
32	90149–06302	SCREW	1				
33	90338-07043	PLUG	1				
34	36P-2833E-00	BRACKET 8	1				
35	90338-07157	PLUG	1				
36	95802-06014	BOLT, FLANGE	1				
37	36P-2836E-01	BRACKET 2	1	- -			
38	90464-24230	CLAMP	1				
39	90109-060E9	BOLT	2				
40	90480-01558	GROMMET	1				
41	20S-21843-00	STAY, 4	1				
42	95822–06014	BOLT, FLANGE	2	- -			
43	36P-22863-00	COVER, UNDER	1				
44	90111-05034	BOLT,HEX. SOCKET BUTTON	4				
45	36P-2836N-00	PANEL, INNER 4	1				
46	90183-05M02	NUT, SPRING	2				
47	90269-06008	RIVET	1	- -			
48	36P-2836R-00	PANEL, INNER 5	1				

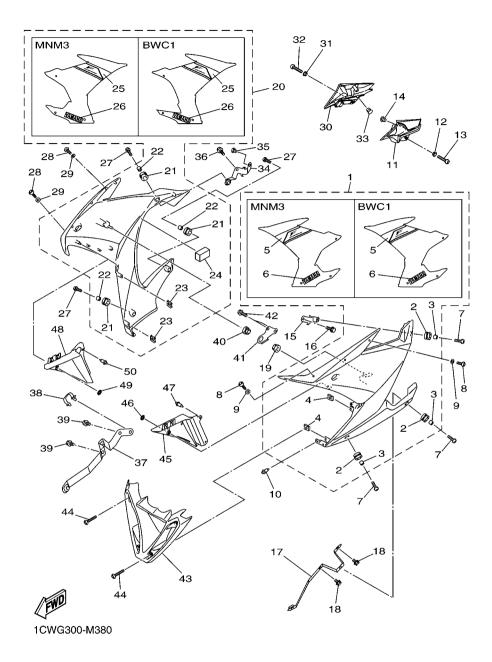


FIG. 38 COWLING 2

EF. O.	PART NO.		B791	REMARKS
	90183-05M02	NUT, SPRING	2	
)	90269–06008	RIVET	1	
_				
				+-
				+-

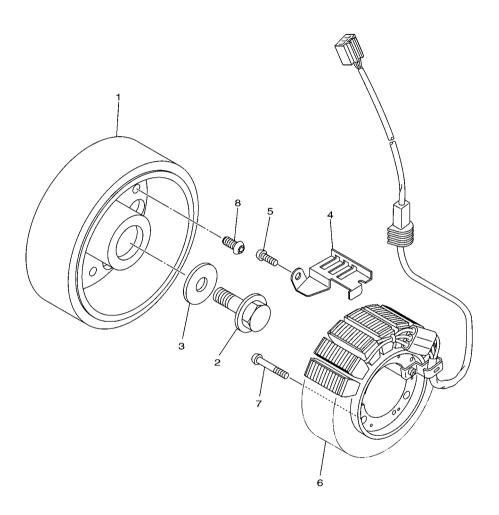




FIG. 39 GENERATOR

FIG	. 39 GENERAI	OR					
REF NO.	DADT NA	DESCRIPTION	B791				REMARKS
1	5VX-81450-00	ROTOR ASSY	1				
2	90105-126A8	BOLT, FLANGE	1				
3	90201-12008	WASHER, PLATE	1				
4	5VX-15484-00	CLAMP 2	1				
5	90149-06158	SCREW	1				
6	20S-81410-00	STATOR ASSY	1		-		
7	90149-06093	SCREW	3				
8	90149-08030	SCREW	3				
				- +	-		
					-		
			 	-		<u> </u>	
			 			<u> </u>	

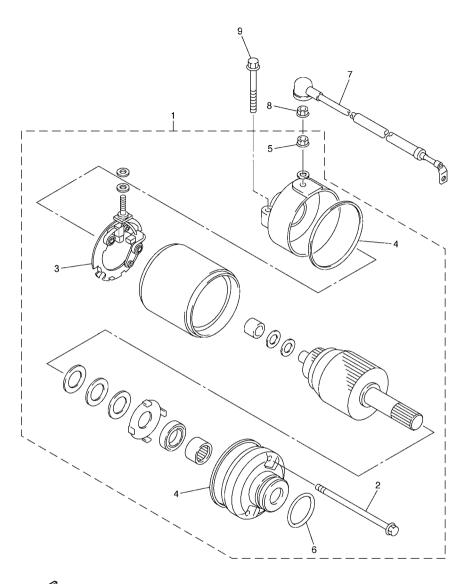




FIG. 40 STARTING MOTOR

FIG	i. 40 STARTING	a MOTOR					
REF NO.		DESCRIPTION	B791				REMARKS
1	2C0-81890-00	MOTOR ASSY	1				
2	4WP-81826-00	.BOLT	2				
3	4WP-81801-00	.BRUSH SET	1				
4	4WP-81844-00	.GASKET	2				
5	4XV-8182A-00	.NUT	1				
6	1FK-81847-00		- ₋		 - †	- -	
7	5VX-81815-00	CORD, STARTER MOTOR	1				
8	4XV-8182A-00	NUT	1				
9	95022-06025	BOLT, FLANGE	2				
			-		 - †	- -	
					 - +	-	
					 _	_	
			L -		 _		
			<u> </u>				

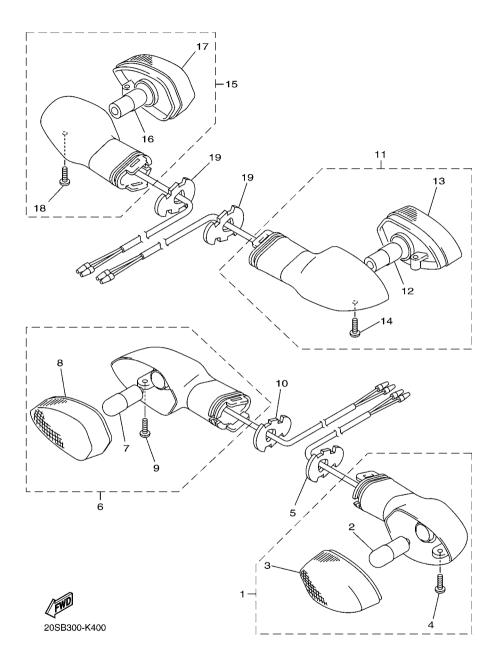


FIG. 41 FLASHER LIGHT

FIG	i. 41 FLASHEF	R LIGH I					
REF NO.	PART NO	DESCRIPTION	B791				REMARKS
1	36C-83310-20	FRONT FLASHER LIGHT ASSY 1	1				
2	1KB-83311-00	.BULB, FLASHER (12V-10W)	1				
3	1KB-H333A-00	.LENS COMP 1	1				
4	3D9-H3333-10	.SCREW, LENS FITTING	1				
5	3D7-83318-10	STAY, FLASHER 1	1				
6	36C-83320-20	FRONT FLASHER LIGHT ASSY 2	1		-	† –	
7	1KB-83311-00	.BULB, FLASHER (12V-10W)	1				
8	1KB-H334A-00	.LENS COMP 2	1				
9	3D9-H3333-10	.SCREW, LENS FITTING	1				
10	3D7-83318-10	STAY, FLASHER 1	1				
11	1KB-83330-00	REAR FLASHER LIGHT ASSY 1	1	- -	-	 	
12	1KB-83311-00	.BULB, FLASHER (12V-10W)	1				
13	1KB-8334A-00	.LENS COMP 2	1				
14	3D9-H3333-10	.SCREW, LENS FITTING	1				
15	1KB-83340-00	REAR FLASHER LIGHT ASSY 2	1				
16	1KB-83311-00	.BULB, FLASHER (12V-10W)	1		-	† -	
17	1KB-8333A-00	.LENS COMP 1	1				
18	3D9-H3333-10	.SCREW, LENS FITTING	1				
19	3D7-83318-10	STAY, FLASHER 1	2				
					-	† -	
				- -	-	 -	

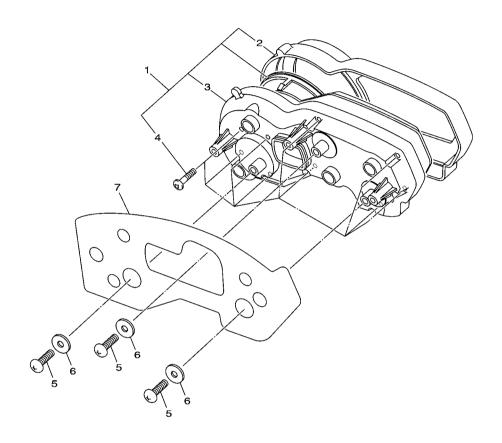




FIG. 42 METER

FIG	. 42 METER						
REF NO.		DESCRIPTION		B791			REMARKS
1	20S-83500-20	METER ASSY (KM/H)		1			
2	20S-8353E-00	.CASE, METER UPPER		1			
3	2D1-83572-00	.CASE, SPEEDOMETER LOWER		1			
4	4PS-83616-10	.SCREW, TAPPING		9			
5	90160-05012	SCREW, ROUND TAPPING		3			
6	90201-05036	WASHER, PLATE		3	-	- † -	
7	36P-83615-00	BLIND, METER		1			
					- -	- + -	
					_	_	
				- 🕂	- -	- + -	
			·	_	_		

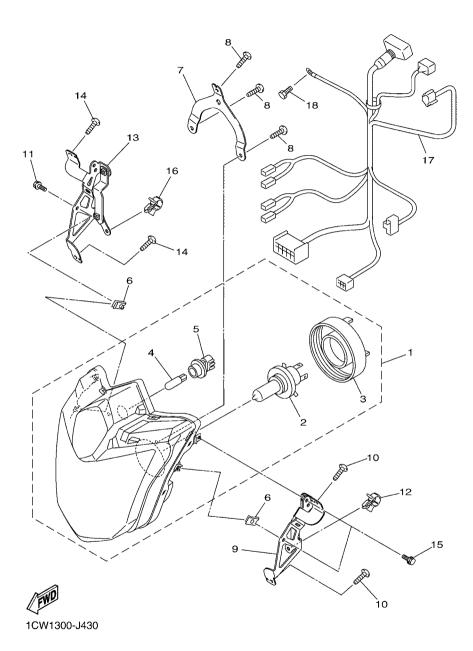


FIG. 43 HEADLIGHT

FIG	. 43 HEADLIG	ın ı			
REF NO.		DESCRIPTION	B791		REMARKS
1	36C-84300-10	HEADLIGHT ASSY	1		
2	4K0-84314-G0	.BULB (12V 60/55W HALOGEN)	1		
3	5JW-84397-00	.COVER, SOCKET	1		
4	5DM-84347-00	.BULB (12V-5W)	1		
5	5JW-84346-00	.SOCKET, PILOT LIGHT	1		
6	90183–06069	NUT, SPRING			
7	36P-28396-00	PLATE 1	1		
8	97702–50016	SCREW, TAPPING	3		
9	36P-84118-00	STAY, HEADLIGHT 1	1		
10	97702–50016	SCREW, TAPPING	2		
11	95802–06012	BOLT, FLANGE	2		
12	90464–15157	CLAMP	1		
13	36P-84119-00	STAY, HEADLIGHT 2	1		
14	97702–50016	SCREW, TAPPING	2		
15	95802-06012	BOLT, FLANGE	2		
16	90464–15157	CLAMP			
17	1CW-84359-00	CORD, HEADLIGHT	1		
18	91380-05008	BOLT	1		
			· - - -		
			- - -	- - + -	

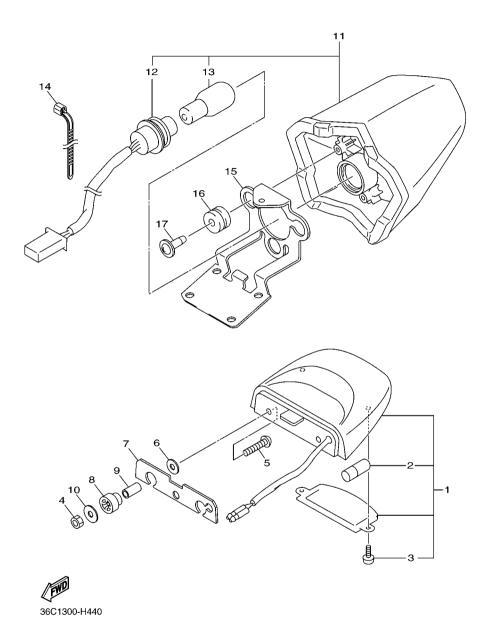
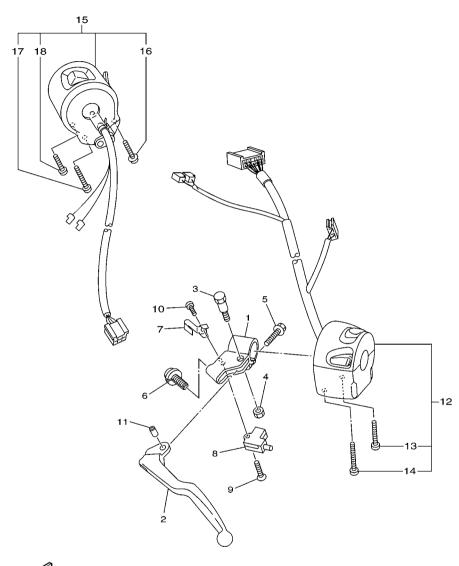


FIG. 44 TAILLIGHT

riu	. 44 TAILLIGH	1				
REF.	PART NO.	DESCRIPTION	B791			REMARKS
1	5VX-84745-01	LICENCE LIGHT UNIT ASSY	1			
2	4HC-84744-00	.BULB (12V-5W)	1			
3	97706-04012	.SCREW, TAPPING	2			
4	95602-05100	NUT, U	2			
5	90111-05030	BOLT,HEX. SOCKET BUTTON	2			
6	90201-05043	WASHER, PLATE	2	-	-	-
7	20S-84753-00	DAMPER	1			
8	3F9-84553-00	DAMPER	2			
9	90387-05049	COLLAR	2			
10	90201-05025	WASHER, PLATE	2			
11	20S-84710-00	TAILLIGHT UNIT ASSY	1	-	-	-
12	20S-84735-00	SOCKET CORD ASSY	1			
13	3P6-83331-10	.BULB, FLASHER (12V-21/5W)	1			
14	90464-25004	CLAMP	1			
15	20S-84519-01	BRACKET, TAILLIGHT	1			
16	90480–18276	-GROMMET	3	- -	-	-
17	90164-05001	SCREW, TAPPING	3			
				-	-	-
				- -	1-+	-



36C6300-K450

FIG. 45 HANDLE SWITCH & LEVER

FIG	. 45 HANDLE	SWITCH & LEVER					
REF NO.	PART NO.	DESCRIPTION	B791				REMARKS
1	4XV-82911-10	HOLDER, LEVER 1	1				
2	5EB-83912-03	LEVER 1	1				
3	2C0-83945-00	BOLT, LEVER	1				
4	95607-06200	NUT, SELF U-FLANGE	1				
5	95027-06020	BOLT, FLANGE	1				
6	5LV-83951-00	BOLT, CABLE ADJUSTING	- -1	1 -		 	
7	4XV-83929-00	PLATE, SPRING	1				
8	3YX-82917-01	SWITCH	1				
9	98704-03020	SCREW, FLAT HEAD	1				
10	98507-04010	SCREW, PAN HEAD	1				
11	5JJ-83913-00	COLLAR, LEVER 1	- -	-	-	 	
12	36C-83969-00	SWITCH, HANDLE 5	1				
13	98507-05030	.SCREW, PAN HEAD	1				
14	98507-05045	.SCREW, PAN HEAD	1				
15	5VX-83975-01	SWITCH, HANDLE 2	1				
16	97607–05255	.SCREW, WITH WASHER	- -	-	-	 	
17	98507-05045	.SCREW, PAN HEAD	1				
18	98507-05020	.SCREW, PAN HEAD	1				
			- -	-		 -	
			- -	-	<u> </u>	 	

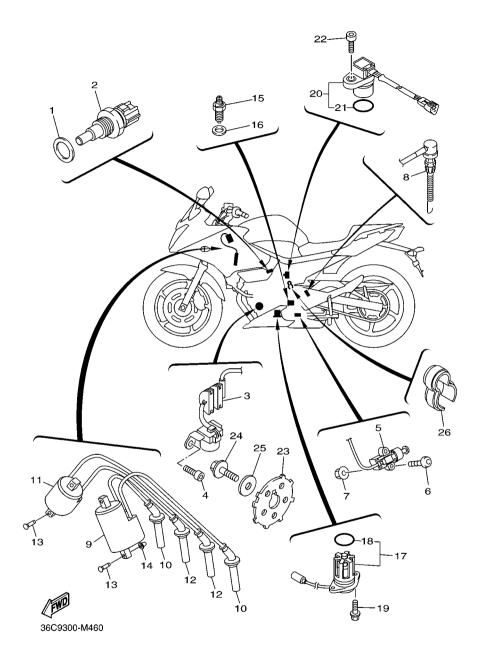


FIG. 46 ELECTRICAL 1

Part No. Description E	1 10	-Id. 40 ELECTRICAL I									
2 5YP-85790-00 THERMOSENSOR ASSY 1 3 20S-81670-00 PICK-UP ASSY 1 4 90110-06161 BOLT, HEXAGON SOCKET HEAD 2 5 20S-82566-60 SWITCH, SIDE STAND 1 6 92012-05025 BOLT, BUTTON HEAD 2 7 95602-05200 NUT, SELF-LOCKING 2 8 20S-82530-00 STOP SWITCH ASSY 1 10 20S-82310-00 IGNITION COIL ASSY 1 11 20S-82320-00 IGNITION COIL ASSY 2 11 20S-82370-01 PLUG CAP ASSY 2 12 20S-82370-01 PLUG CAP ASSY 2 13 97702-60525 SCREW, TAPPING 2 14 90338-08226 PLUG 2 15 3GB-82540-01 NEUTRAL SWITCH ASSY 1 16 90430-10148 GASKET 1 17 5VX-85720-01 OIL LEVEL GAUGE ASSY 1 18 5VY-8A8E0-00 .O-RING 1 19 90105-06187 BOLT, FLANGE 2 2 4WM-83755-02 SENSOR, SPEED 1 21 4D9-81168-00 .O-RING 1 22 91312-06016 BOLT 1 23 20S-81673-00 ROTOR 1 24 90105-08113 BOLT, FLANGE 1 25 90201-08054 WASHER, PLATE 1			DESCRIPTION	B791				REMARKS			
3 20S-81670-00 PICK-UP ASSY 4 90110-06161 BOLT, HEXAGON SOCKET HEAD 5 20S-82566-60 SWITCH, SIDE STAND 1 0 20S-82566-60 SWITCH, SIDE STAND 7 95602-05200 NUT, SELF-LOCKING 8 20S-82530-00 STOP SWITCH ASSY 1 1 1 20S-82370-01 IGNITION COIL ASSY 1 1 20S-82370-01 PLUG CAP ASSY 1 2 20S-82370-01 PLUG CAP ASSY 2 2 1 2 2 2 2 2 3 3 97702-60525 SCREW, TAPPING 2 2 1 3 97702-60525 SCREW, TAPPING 2 1 4 90338-08226 PLUG 1 5 3GB-82540-01 NEUTRAL SWITCH ASSY 1 7 5VX-85720-01 OIL LEVEL GAUGE ASSY 1 1 1 1 1 1 1 1 1 1 1 1 1 1 1 1 1 1 1	1	90201–12790	WASHER, PLATE	1							
4 90110-06161 BOLT, HEXAGON SOCKET HEAD 5 20S-82566-60 SWITCH, SIDE STAND 1 6 92012-05025 BÖLT, BÜTTÖN HEAD 7 95602-05200 NUT, SELF-LOCKING 8 20S-82530-00 STOP SWITCH ASSY 1 10 20S-82310-00 IGNITION COIL ASSY 11 20S-82370-01 PLUG CAP ASSY 2 2 11 20S-82370-01 PLUG CAP ASSY 2 2 13 97702-60525 SCREW, TAPPING 2 2 14 90338-08226 PLUG 15 3GB-82540-01 NEUTRAL SWITCH ASSY 1 7 5VX-85720-01 OIL LEVEL GAUGE ASSY 1 7 5VX-85720-01 OIL LEVEL GAUGE ASSY 1 1 8 5VY-8A8E0-00 .O-RING 1 9 90105-06187 BOLT, FLANGE 2 4WM-83755-02 SENSOR, SPEED 1 1 2 91312-06016 BOLT 1 1 2 9005-08113 BOLT, FLANGE 1 9 90105-08113 BOLT, FLANGE 1 9 90105-08113 BOLT, FLANGE 1 9 90105-08113 BOLT, FLANGE 1 9 90201-08054 WASHER, PLATE 1 1	2	5YP-85790-00	THERMOSENSOR ASSY	1							
5 20S-82566-60 SWITCH, SIDE STAND 6 92012-05025 BÖLT, BUTTON HEAD 7 95602-05200 NUT, SELF-LOCKING 8 20S-82530-00 STOP SWITCH ASSY 9 20S-82310-00 IGNITION COIL ASSY 10 20S-82370-01 PLUG CAP ASSY 11 20S-82320-00 IGNITION COIL ASSY 12 20S-82370-01 PLUG CAP ASSY 2 13 97702-60525 SCREW, TAPPING 2 14 90338-08226 PLUG 15 3GB-82540-01 NEUTRAL SWITCH ASSY 1 7 5VX-85720-01 OIL LEVEL GAUGE ASSY 1 8 5VY-8A8E0-00 .O-RING 1 9 90105-06187 BOLT, FLANGE 2 0 4WM-83755-02 SENSOR, SPEED 1 1 2 1 4D9-81168-00 O.O-RING 2 1 4D9-81168-00 ROTOR 2 1 90105-08113 BOLT, FLANGE 2 4 90105-08113 BOLT, FLANGE 1 1 1 1 1 1 1 1 1 1 1 1 1 1 1 1 1 1 1	3	20S-81670-00	PICK-UP ASSY	1							
6 92012-05025 BOLT, BUTTON HEAD 2 2 7 95602-05200 NUT, SELF-LOCKING 2 2 8 20S-82530-00 STOP SWITCH ASSY 1 1 1 1 1 1 1 1 1	4	90110-06161	BOLT, HEXAGON SOCKET HEAD	2							
7 95602–05200 NUT, SELF-LOCKING 2 8 20S–82530–00 STOP SWITCH ASSY 1 9 20S–82310–00 IGNITION COIL ASSY 1 10 20S–82370–01 PLUG CAP ASSY 2 11 20S–82320–00 IGNITION COIL ASSY 1 12 20S–82370–01 PLUG CAP ASSY 2 13 97702–60525 SCREW, TAPPING 2 14 90338–08226 PLUG 2 15 3GB–82540–01 NEUTRAL SWITCH ASSY 1 16 90430–10148 GASKET 1 17 5VX–85720–01 OIL LEVEL GAUGE ASSY 1 18 5VY–8A8E0–00 .O-RING 1 19 90105–06187 BOLT, FLANGE 2 20 4WM–83755–02 SENSOR, SPEED 1 21 4D9–81168–00 .O-RING 1 22 91312–06016 BOLT 1 23 20S–81673–00 ROTOR 1 24 90105–08113 BOLT, FLANGE 1 25 90201–08054 WASHER, PLATE 1	5	20S-82566-60	SWITCH, SIDE STAND	1							
8 20S-82530-00 STOP SWITCH ASSY 1 9 20S-82310-00 IGNITION COIL ASSY 1 10 20S-82370-01 PLUG CAP ASSY 2 11 20S-82320-00 IGNITION COIL ASSY 1 12 20S-82370-01 PLUG CAP ASSY 2 13 97702-60525 SCREW, TAPPING 2 14 90338-08226 PLUG 2 15 3GB-82540-01 NEUTRAL SWITCH ASSY 1 16 90430-10148 GASKET 1 17 5VX-85720-01 OIL LEVEL GAUGE ASSY 1 18 5VY-8A8E0-00 .O-RING 1 19 90105-06187 BOLT, FLANGE 2 20 4WM-83755-02 SENSOR, SPEED 1 21 4D9-81168-00 .O-RING 1 22 91312-06016 BOLT 1 23 20S-81673-00 ROTOR 1 24 90105-08113 BOLT, FLANGE 1 25 90201-08054 WASHER, PLATE 1	6	92012-05025	BOLT, BUTTON HEAD	2	- -						
9 20S-82310-00	7	95602-05200	NUT, SELF-LOCKING	2							
10 20S-82370-01 PLUG CAP ASSY 2 11 20S-82320-00 IGNITION COIL ASSY 1 12 20S-82370-01 PLUG CAP ASSY 2 13 97702-60525 SCREW, TAPPING 2 14 90338-08226 PLUG 2 15 3GB-82540-01 NEUTRAL SWITCH ASSY 1 16 90430-10148 GASKET 1 17 5VX-85720-01 OIL LEVEL GAUGE ASSY 1 18 5VY-8A8E0-00 .O-RING 1 19 90105-06187 BOLT, FLANGE 2 20 4WM-83755-02 SENSOR, SPEED 1 21 4D9-81168-00 .O-RING 1 22 91312-06016 BOLT 1 23 20S-81673-00 ROTOR 1 24 90105-08113 BOLT, FLANGE 1 25 90201-08054 WASHER, PLATE 1	8	20S-82530-00	STOP SWITCH ASSY	1							
11 20S-82320-00	9	20S-82310-00	IGNITION COIL ASSY	1							
12 20S-82370-01 PLUG CAP ASSY 2 13 97702-60525 SCREW, TAPPING 2 14 90338-08226 PLUG 2 15 3GB-82540-01 NEUTRAL SWITCH ASSY 1 16 90430-10148 GASKET 1 17 5VX-85720-01 OIL LEVEL GAUGE ASSY 1 18 5VY-8A8E0-00 .O-RING 1 19 90105-06187 BOLT, FLANGE 2 20 4WM-83755-02 SENSOR, SPEED 1 21 4D9-81168-00 .O-RING 1 22 91312-06016 BOLT 1 23 20S-81673-00 ROTOR 1 24 90105-08113 BOLT, FLANGE 1 25 90201-08054 WASHER, PLATE 1	10	20S-82370-01	PLUG CAP ASSY	2							
13 97702-60525 SCREW, TAPPING 2 14 90338-08226 PLUG 2 15 3GB-82540-01 NEUTRAL SWITCH ASSY 1 16 90430-10148 GASKET 1 17 5VX-85720-01 OIL LEVEL GAUGE ASSY 1 18 5VY-8A8E0-00 .O-RING 1 19 90105-06187 BOLT, FLANGE 2 20 4WM-83755-02 SENSOR, SPEED 1 21 4D9-81168-00 .O-RING 1 22 91312-06016 BOLT 1 23 20S-81673-00 ROTOR 1 24 90105-08113 BOLT, FLANGE 1 25 90201-08054 WASHER, PLATE 1	11	20S-82320-00	IGNITION COIL ASSY	1	- -						
14 90338-08226 PLUG 2 15 3GB-82540-01 NEUTRAL SWITCH ASSY 1 16 90430-10148 GASKET 1 17 5VX-85720-01 OIL LEVEL GAUGE ASSY 1 18 5VY-8A8E0-00 .O-RING 1 19 90105-06187 BOLT, FLANGE 2 20 4WM-83755-02 SENSOR, SPEED 1 21 4D9-81168-00 .O-RING 1 22 91312-06016 BOLT 1 23 20S-81673-00 ROTOR 1 24 90105-08113 BOLT, FLANGE 1 25 90201-08054 WASHER, PLATE 1	12	20S-82370-01	PLUG CAP ASSY	2							
15 3GB-82540-01 NEUTRAL SWITCH ASSY 1	13	97702–60525	SCREW, TAPPING	2							
16 90430-10148	14	90338-08226	PLUG	2							
17 5VX-85720-01 OIL LEVEL GAUGE ASSY 1 18 5VY-8A8E0-00 .O-RING 1 19 90105-06187 BOLT, FLANGE 2 20 4WM-83755-02 SENSOR, SPEED 1 21 4D9-81168-00 .O-RING 1 22 91312-06016 BOLT 1 23 20S-81673-00 ROTOR 1 24 90105-08113 BOLT, FLANGE 1 25 90201-08054 WASHER, PLATE 1	15	3GB-82540-01	NEUTRAL SWITCH ASSY	1							
18 5VY-8A8E0-00 .O-RING 1 19 90105-06187 BOLT, FLANGE 2 20 4WM-83755-02 SENSOR, SPEED 1 21 4D9-81168-00 .O-RING 1 22 91312-06016 BOLT 1 23 20S-81673-00 ROTOR 1 24 90105-08113 BOLT, FLANGE 1 25 90201-08054 WASHER, PLATE 1	1 <u>6</u>	90430–10148	-GASKET	1	- -						
19 90105-06187 BOLT, FLANGE 2 20 4WM-83755-02 SENSOR, SPEED 1 21 4D9-81168-00 .O-RING 1 22 91312-06016 BOLT 1 23 20S-81673-00 ROTOR 1 24 90105-08113 BOLT, FLANGE 1 25 90201-08054 WASHER, PLATE 1	17	5VX-85720-01	OIL LEVEL GAUGE ASSY	1							
20 4WM-83755-02 SENSOR, SPEED 1 21 4D9-81168-00 .O-RING 1 22 91312-06016 BOLT 1 23 20S-81673-00 ROTOR 1 24 90105-08113 BOLT, FLANGE 1 25 90201-08054 WASHER, PLATE 1	18	5VY-8A8E0-00	.O-RING	1							
21 4D9-81168-00	19	90105–06187	BOLT, FLANGE	2							
22 91312–06016 BOLT 1 23 20S–81673–00 ROTOR 1 24 90105–08113 BOLT, FLANGE 1 25 90201–08054 WASHER, PLATE 1	20	4WM-83755-02	SENSOR, SPEED	1							
23 20S-81673-00 ROTOR 1 1 24 90105-08113 BOLT, FLANGE 1 1 25 90201-08054 WASHER, PLATE 1	21	4D9-81168-00		1	- -						
24 90105-08113 BOLT, FLANGE 1 1 25 90201-08054 WASHER, PLATE 1	22	91312-06016	BOLT	1							
25 90201–08054 WASHER, PLATE 1	23	20S-81673-00	ROTOR	1							
	24	90105-08113	BOLT, FLANGE	1							
26 90464-15065 CLAMP	25	90201-08054	WASHER, PLATE	1							
	26	90464–15065	CLAMP	1	- -		-				

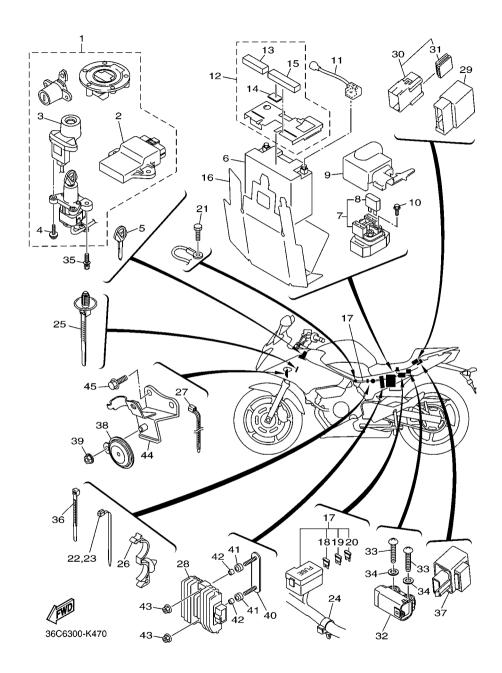


FIG. 47 ELECTRICAL 2

DEF								
REF NO.	PART NO.	DESCRIPTION	20	ה מ				REMARKS
1	20S-W8250-40	MAIN SW. IMMOBILIZER KIT		1				
2	20S-8591A-10	ENGINE CONTROL UNIT ASSY		1				
3	36C-8255P-10	.IMMOBILIZER. UNIT COMP.		1				
4	5SL-82113-01	.SCREW		2				
5	5SL-82511-08	BLANK KEY		1				AP
6	4TX-82100-02	BATTERY ASSY (GS GT12B-4)		1	-	-		
7	4SV-81940-12	STARTER RELAY ASSY (RC19-015)		1				
8	1AE-82151-00	.FUSE (30A-BL)		2				
9	20S-82119-00	COVER, LEAD WIRE		1				
10	95022-06008	BOLT, FLANGE		2				
11	20S-82115-00	WIRE, PLUS LEAD		1 -	- -		 	
12	20S-82160-00	BATTERY COVER ASSY		1				
13	5VK-21746-00	.DAMPER		1				
14	5HN-2139X-00	.DAMPER		1				
15	90520-15002	.DAMPER, PLATE		1				
16	20S-82122-01	SEAT, BATTERY		1	-		-	
17	36C-82590-10	WIRE HARNESS ASSY		1				
18	5JJ-82151-20	.FUSE (20A-BL)		3				
19	5JJ-82151-30	.FUSE (10A-BL)		4				
20	5JJ-82151-00	.FUSE (7.5A-BL)		3				
21	91380–06012	BOLT		1	-			
22	90464–13077	CLAMP		1				
23	90464–13077	CLAMP		1				
24	90464–20010	CLAMP		2				
25	90464–20213	CLAMP		2				
<u>_</u> 26	90464–20010	CLAMP		1	-		- 1	
27	90464–15195	CLAMP		1				

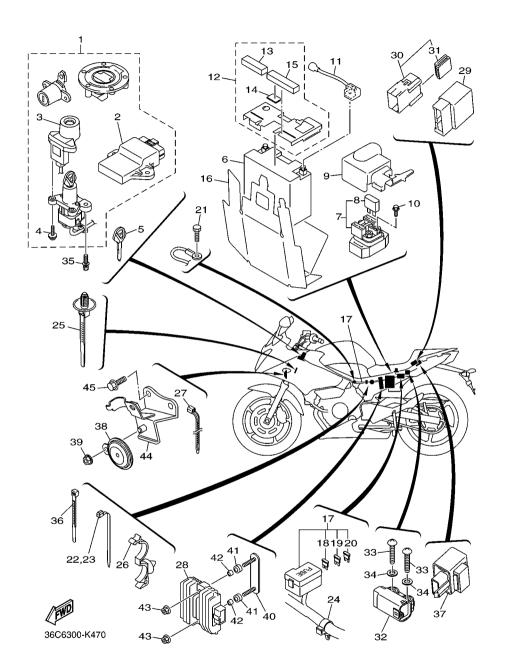


FIG. 47 ELECTRICAL 2

	. 47 ELECTION						
REF NO.	PART NO.	DESCRIPTION	B791			R	EMARKS
28	5SL-81960-00	RECTIFIER & REGULATOR ASSY	1				
29	5VK-81950-40	RELAY ASSY (5VK-40)	1				
30	1ST-81950-00	RELAY ASSY (1ST-00)	2				
31	5JJ-81952-00	.HOLDER, RELAY	1				
32	5PS-82576-01	SENSOR, LEAN ANGLE	1				
33	90160-04009	SCREW, ROUND TAPPING	2	1-1	-	-	
34	90201-04030	WASHER, PLATE	2				
35	90109–08196	BOLT	2				
36	90465-15011	CLAMP	1				
37	3XV-83350-21	FLASHER RELAY ASSY	1				
38	20S-83371-00	HORN	1	1	-		
39	95702-08500	NUT, FLANGE	1				
40	20S-21689-00	BRACKET, REAR STAY 2	1				
41	90480-16007	GROMMET	2				
42	90387-064T3	COLLAR	2				
43	95702–06500	NUT, FLANGE		1	-	 	
44	20S-23377-00	BRACKET, HORN	1				
45	95802-06016	BOLT, FLANGE	2				
			-	 	-		
			-	 	-	- -	
						•	

PART NO.	REF. NO.	PART NO.	REF. NO.	PART NO.	REF. NO.	PART NO.	REF. NO.	PART NO.	REF. NO.	PART NO.	REF. NO.
20S-11101-00	1 - 1	1HX-12169-31	3 - 8	5EB-1316E-00	7 – 13	5JW-14723-00	11 - 7	20S-16351-00	16 - 11	20S-2117K-00	28 - 14
5VY-1111G-00	1 – 22	1HX-12169-50	3 - 8	5MT-13300-00	7 – 1	20S-14799-00	12 - 9	20S-16356-00	16 – 29	20S-2117N-00	20 - 10
5EB-11133-10	1 - 2	1HX-12169-70	3 - 8	20S-13400-00	8 - 9	5VX-14807-00	10 - 30	20S-16357-00	16 - 22	20S-2117R-00	20 - 12
20S-11134-10	1 - 3	1HX-12169-90	3 - 8	5SL-13410-00	7 – 4	5SL-1482K-00	1 - 17	20S-16358-00	16 - 30	20S-2117T-00	20 - 12
20S-11165-00	13 – 16	1HX-12169-50 1HX-12169-E0	3 - 8	20S-13414-00	7 – 4 8 – 12	20S-14840-00	11 - 17	20S-16371-10	16 - 30	36P-2117U-00	6 - 22
20S-11181-00	1 – 13	1HX-12169-G0	3 - 8	5EB-13415-00	7 - 5	20S-14840-00 20S-14881-00	11 - 2	20S-16380-00	16 - 24	20S-21228-00	36 – 29
1B3-11191-10	1 - 13	1HX-12169-G0 1HX-12169-J0	3 - 8	2C0-13416-00	7 - 3	20S-14882-00	11 - 2	5LV-16383-00	16 - 24	20S-21249-00	20 – 29
20S-11191-10 20S-11193-00	1 - 14	1HX-12169-J0 1HX-12169-L0	3 - 8	5GH-13440-50	7 – 9 8 – 5	20S-14883-00	11 - 4	20S-16384-00	14 – 30	20S-21249-00 20S-21296-00	20 – 14 27 – 21
214–11198–01	8 – 11	1HX-12169-N0	3 - 8	5EB-13470-00	8 – 1	5SL-14890-00	1 – 18	20S-16384-10	16 - 4	20\$-21308-00	28 - 18
20S-11411-00	2 – 1	1HX-12169-T0	3 - 8	5JW-13473-00	8 – 4	5SL-14899-00	1 – 19	20S-16385-00	16 – 8	3YX-21376-00	21 – 40
5EB-11416-00	2 - 5	20S-12170-00	4 – 1	5EB-13475-00	8 – 3	3UH-14937-00	10 – 13	20S-17121-10	17 – 11		28 – 6
5EB-11416-10	2 - 5	20S-12176-00	4 - 3	3KS-13490-00	8 - 7	5VX-14987-00	10 - 14	20S-17131-10	17 – 6	5HN-2139X-00	47 – 14
5EB-11416-20	2 - 5	20S-12180-00	4 – 2	5VX-13533-00	10 – 29	20S-15100-09	13 – 1	20S-17151-00	17 – 3	20S-21445-01	12 – 5
5EB-11416-30	2 – 5	20S-12210-10	4 - 6	68V-13533-00	10 – 18	5EB-15155-00	13 – 2	20S-17161-10	17 – 8	20S-2144G-00	35 – 67
5EB-11416-A0	2 - 5	2C0-12213-00	4 – 7	8FP-13556-00	10 – 3	20S-15163-00	17 – 12	20S-17211-00	17 – 31	4RR-21485-00	35 – 12
20S-11603-00	2 - 7	5BE-12241-00	1 – 15	20S-13586-00	9 – 1	20S-15185-00	14 - 36	20S-17221-00	17 – 20		35 - 46
5SL-11631-00	2 - 6	2C0-12251-00	4 - 9	20S-13596-00	9 – 2	36Y-15189-00	13 - 21	20S-17231-00	17 – 28	5VX-21511-A0-P0	21 – 1
20S-11633-00	2 - 9	13S-12252-00	4 - 10	20S-13750-20	10 - 1	5SL-15189-00	13 - 5	20S-17241-00	17 - 25	5VX-21511-A0-P4	21 – 1
5VX-11650-00	2 - 2	20S-12405-20	6 - 15	5VX-13761-00	10 - 4	3F9-15362-10	14 - 11	20S-17251-00	17 - 29	36P-2153B-00	38 - 6
5VX-11654-00	2 - 3	5SL-12410-00	6 – 1	5EB-13898-00	7 – 7	5EB-15362-10	13 - 23	20S-17261-10	17 - 23		38 - 26
5VX-11656-00	2 - 4	5VX-12413-00	6 - 2	20S-13907-10	27 – 8	20S-15373-00	9 - 17	20S-17411-00	17 – 1	3WF-2153E-40	21 – 8
5VX-11656-10	2 - 4	20S-12420-01	5 – 1	5VX-13971-00	27 - 25	20S-15377-00	14 - 35	20S-17421-00	17 - 16	5XC-2153E-50	21 - 8
5VX-11656-20	2 - 4	5SL-12422-00	5 - 5	5JW-14104-00	10 - 22	36P-15411-01	14 - 1	278-17424-01	17 – 38	1CA-21568-00	27 - 37
5VX-11656-30	2 - 4	5VK-12438-00	5 – 4	5VX-1410E-00	10 - 19	20S-15413-00	13 - 18	20S-17460-00	17 - 33	20S-21611-00	21 - 9
20S-12111-00	3 - 1	5EB-12439-00	5 – 6	4KM-14137-00	10 - 21	36P-15416-00	14 – 16	20S-18101-02	19 – 4	20S-21629-10	21 - 20
20S-12113-00	3 – 4	5VX-1243A-00	5 – 25	3H1-14147-00	10 - 23	20S-15418-00	14 - 7	20S-18110-01	19 – 17	2C0-2162G-00	38 - 24
1HX-12118-00	3 - 6	20S-1243E-00	10 - 26	5PS-14147-00	10 - 5	36P-15421-00	14 - 10	20S-18112-00	19 – 14	20S-2163A-10	22 - 3
4TV-12119-00	3 - 7	20S-1244E-00	6 - 32	5VX-14148-01	9 – 23	20S-15425-10	14 – 26	5EB-18113-00	19 – 18	20S-2163E-10	22 - 10
20S-12121-00	3 - 2	20S-12450-00	5 – 11	5VX-14149-00	10 - 8	20S-15441-00	14 - 34	OLD TOTTO OU	36 - 14	36P-2164F-00	21 - 31
5EB-12126-00	3 - 3	20S-12461-01	6 – 14	3XV-14251-00	10 - 16	5VX-15451-01	14 – 34	3D8-18115-00	19 – 23	36P-2164G-00	21 – 31
5EB-12127-00	3 - 5	22W-12462-00	6 - 26	5PW-14251-00	10 - 10	20S-15456-00	14 - 23	5VX-18116-00	19 – 26	3XW-21668-A1	23 – 21
5EB-12153-09	3 - 3	5EB-12469-00	5 - 23	5VX-14348-00	10 - 20	20S-15450-00 20S-15461-00	14 - 23	1D7-18127-00	19 – 20	20S-21677-01	21 – 41
5EB-12153-09 5EB-12153-10	3 - 9	20S-1246E-00	5 – 23 6 – 7	5FL-14348-10	10 - 2	20S-15461-00 20S-15462-00	13 - 19	20S-18140-00	19 - 3	20S-21677-01 20S-21688-01	21 – 41
1HX-12168-00	3 - 8	5GV-1246E-00	5 – 7 5 – 19	5VX-14349-00	10 - 17	5VX-15484-00	39 - 4	5VX-18154-00	19 – 7 19 – 27	20S-21689-00	47 – 40
1HX-12168-00	3 - 8	1AA-12535-00	5 – 19 6 – 19	5VX-14349-00 5VX-14396-00	10 - 24	20S-15512-00	39 - 4 15 - 1	2C0-18175-00	19 – 27	20S-21689-00 20S-216A2-00	47 – 40 21 – 14
	3 - 8	20S-12535-00	6 – 19	20S-14411-00	9 - 5		15 – 1	20S-18511-00	18 - 3		21 - 14
1HX-12168-40						5MT-15515-00				20S-216A3-00	
1HX-12168-60	3 - 8	20S-12551-00	6 - 8	20S-14421-00	9 – 6	5EB-15521-00	15 – 2	20S-18512-00	18 – 4	20S-216A4-00	21 – 16
1HX-12168-80	3 - 8	5EB-12577-01	5 – 15	4D9-1443E-00	9 – 13	20S-15544-00	13 – 25	20S-18513-00	18 – 5	20S-21711-00-P5	22 – 1
1HX-12168-A0	3 - 8	20S-12578-00	6 – 5	20S-14451-00	9 – 9	5SL-15590-00	15 – 3	20S-18535-00	18 – 6	20S-21711-00-PD	22 – 1
1HX-12168-F0	3 - 8	20S-12579-00	6 – 23	20S-14452-00	9 – 7	20S-16150-00	16 - 1	2C0-18536-00	18 – 7	1FK-2171M-00	37 – 24
1HX-12168-H1	3 - 8	4NK-12579-00	5 – 13	20S-14453-00	9 – 11	5EB-16154-00	16 – 2	20S-18540-00	18 – 1	36P-2171N-00	38 – 11
1HX-12168-K1	3 - 8	20S-12581-01	5 – 14	20S-14457-00	9 – 10	1AE-16164-00	16 – 27	136–18542–00	18 – 2	36P-2171R-00	38 - 30
1HX-12168-M1	3 – 8	20S-12582-01	6 – 4	20S-1445C-00	9 – 25	4H7-16321-02	16 – 9	2C0-18562-00	18 – 8	20S-21721-00-P5	22 – 8
1HX-12168-R1	3 - 8	5SL-12588-01	5 – 17	20S-14463-00	9 – 12	5LV-16321-20	16 – 15	1CW-21110-00	20 – 1	20S-21721-00-PD	22 – 8
1HX-12168-U1	3 - 8	20S-12589-00	6 - 34	5VX-14503-00	10 - 31	3J2-16324-00	16 – 7	1CW-21110-60	20 – 1	36P-2172R-01	37 – 25
1HX-12168-W1	3 - 8	5EB-12822-00	8 – 2	5VX-14565-00	10 - 9		16 - 10	20S-21136-00	20 – 2	36P-2172T-01	37 - 30
1HX-12168-Y1	3 - 8	5VX-13160-00	10 - 27	3YF-14613-01	12 – 3	5Y1-16331-01	16 – 6	20S-2115J-01	21 - 43	20S-2172U-00	22 - 21
1HX-12169-11	3 - 8	5EB-13161-00	7 – 12	20S-14710-20	12 – 1	132-16346-00	19 – 2	3D8-2117G-00	20 - 16	4P5-2172W-00	6 - 48

PART NO.	REF.	PART NO.	REF.	PART NO.	REF.	PART NO.	REF.	PART NO.	REF.	PART NO.	REF.
	NO.		NO.		NO.		NO.		NO.		NO.
20S-21730-00	22 - 17	36Y-23146-10	26 - 26	20S-2478X-00	28 - 9	5VS-25855-00	34 – 4	5VX-27315-00	35 - 20	36P-28396-00	43 - 7
20S-21732-00	22 – 6	3EN-23149-50	26 - 17	20S-24792-00	28 – 8	4BP-2585F-01	36 – 4	20S-27321-00	35 - 15	4D9-81168-00	46 - 21
20S-21735-00	22 - 14		26 - 35	20S-25117-00	29 – 4	5VS-25867-00	34 - 11	5VX-27351-00	35 - 19	20S-81410-00	39 – 6
20S-2173T-10	27 - 32	26H-23156-00	26 - 9	20S-25168-00-98	29 – 1	20S-25872-01	34 - 16	4BP-27413-00	35 - 27	5VX-81450-00	39 – 1
20S-2173T-20	27 - 33		26 - 27	20S-25168-00-P2	29 – 1	20S-25873-01	34 - 17		35 - 38	20S-81670-00	46 - 3
20S-2173U-10	27 - 35	509-23158-L0	26 - 14	20S-25181-00	29 - 10	20S-25876-00	34 - 25		35 - 52	20S-81673-00	46 - 23
20S-2173U-20	27 - 36		26 - 32	20S-25183-00	29 - 9	5SL-25876-00	34 - 21		35 - 63	4WP-81801-00	40 - 3
20S-21740-00	22 - 23	B40-23170-00	26 - 3		31 - 18	20S-2587A-00	36 - 32	5LV-2741E-01	35 - 41	5VX-81815-00	40 - 7
5VK-21746-00	47 - 13		26 - 21	146-25315-00	29 - 5	4P5-25894-00	36 - 7		35 - 66	4WP-81826-00	40 - 2
5JW-2174X-00	21 - 13	4YR-23173-00	26 - 5	20S-25317-00	31 – 5	20S-25895-00	36 - 12	5VX-27424-00	35 - 31	4XV-8182A-00	40 - 5
5PW-2174X-00	22 - 5		26 - 23	20S-25338-00-98	31 – 1	5VS-2589F-00	34 – 7		35 - 56		40 - 8
	22 - 12	278-23181-50	26 - 15	20S-25338-00-P2	31 – 1	5VS-2589H-00	34 - 6	5RT-27431-00	35 - 32	4WP-81844-00	40 - 4
26H-21828-00	6 - 42		26 - 33	20S-25364-00	31 – 6	5SL-25914-00	32 - 9	4BP-27434-01	19 – 21	1FK-81847-00	40 - 6
20S-21843-00	38 - 41	43F-23188-10	26 - 13	20S-25366-00	31 - 10	5JW-25914-10	30 - 8	5VX-27437-00	35 - 35	2C0-81890-00	40 - 1
4P5-21871-00	6 - 41		26 - 31	20S-25377-00	31 - 17		30 - 17		35 - 60	4SV-81940-12	47 – 7
4P5-21873-00	6 - 49	36C-23318-00	25 - 18	20S-2537W-00	34 - 23	5DH-25916-00	32 - 14	5RT-27441-00	35 - 57	1ST-81950-00	47 - 30
20S-21875-10	6 - 44	4PU-2331G-00	26 - 18	20S-25381-01	31 - 24	3JD-25917-00	32 - 11	20S-27442-00	35 - 30	5VK-81950-40	47 – 29
20S-22110-30	23 - 1		26 - 36	20S-25383-00	31 - 12	5SL-25917-00	32 - 6	20S-27443-00	35 - 55	5JJ-81952-00	47 - 31
5VK-22124-00	23 - 2	B40-23340-00	26 - 38	1UF-25388-02	31 - 20	4BP-25919-00	30 - 11	4BH-27451-01	35 - 23	5SL-81960-00	47 – 28
1AE-22141-01	23 - 10	20S-23377-00	47 – 44	5MT-25398-00	29 - 8	.2. 200.0 00	30 - 20	4BH-27461-01	35 – 48	4TX-82100-02	47 – 6
20S-22151-00	23 - 7	1W1-23416-00	25 – 3	OM11 20000 00	31 - 9	5SL-25919-00	32 - 8	20S-27486-00	35 - 42	5SL-82113-01	47 – 4
1UF-22174-10	31 – 21	26H-23418-01	25 - 6	5MT-25398-10	29 – 8	20S-25921-60	32 - 10	20S-27487-00	35 – 69	20S-82115-00	47 – 11
30X-2219X-00	23 - 5	4H7-23441-01-P6	25 – 15	OM11 20000 10	31 - 9	8CR-25924-00	32 - 13	20S-274A3-00	35 – 11	20S-82119-00	47 – 9
B40-22210-00	24 - 1	20S-23442-20	25 – 11	5MT-25398-20	29 – 8	5SL-25926-00	32 - 15	20S-274A4-00	35 – 45	20S-82122-01	47 – 16
20S-22243-00	24 - 5	3FV-23462-00	26 - 41	OM11 20000 20	31 - 9	3YX-25929-00	30 - 12	20S-28100-00	28 – 17	120-82131-00	21 – 11
20S-22311-00	23 - 12	20S-24106-01	27 – 31	20S-25446-00	31 – 14	01% 20020 00	30 - 21	36P-2830N-01	37 - 10	1AE-82151-00	47 – 8
20S-22325-01	23 - 17	20S-24108-01	27 - 34	5SL-25802-00	32 – 4	4TT-25937-00	30 - 9	36P-2830R-01	37 – 16	5JJ-82151-00	47 – 20
36P-22863-00	38 - 43	5JW-2413B-00	27 – 38	5SL-25803-00	32 - 5	111 20007 00	30 – 18	36P-2833A-00	38 – 15	5JJ-82151-20	47 – 18
B40-23102-00	26 - 1	20S-2413Y-00	27 - 16	5VX-25806-00	32 - 12	20S-26111-01	33 - 1	36P-2833E-00	38 – 34	5JJ-82151-30	47 – 19
B40-23103-00	26 – 19	20S-2414H-00	27 - 20	5VX-2580T-00	30 - 5	4YR-26240-02	33 - 3	2S3-28348-00	37 – 46	20S-82160-00	47 – 12
B40-23110-00	26 - 2	20S-24181-00	27 – 19	5VX-2580U-00	30 - 14	4YR-26241-02	33 - 2	36P-28356-01	37 – 41	20S-82310-00	46 - 9
D-10 20110 00	26 - 20	5VX-24181-00	27 - 13	20S-2580W-10	32 - 3	51J-26246-01	33 - 4	36P-2836A-01	38 – 17	20S-82320-00	46 – 11
1D0-23111-00	26 - 12	4C8-24182-00	22 - 13	20S-2581K-00	36 - 23	36P-26280-00	37 – 49	4KN-2836B-10	21 – 28	20S-82370-01	46 – 10
100 20111 00	26 - 30	20S-24183-00	27 - 6	20S-2581T-00	30 - 1	36P-26290-00	37 - 50	36P-2836E-01	38 – 37	200 02070 01	46 – 12
4DW-23118-40	26 – 16	20S-24191-00	27 - 2	1UY-25824-51	32 – 16	3C3-26298-00	37 - 52	36P-2836K-00	37 – 33	5S7-82380-00	10 - 33
4DW-23110-40	26 - 34	68V-24376-00	10 - 15	1UY-25825-51	32 - 17	36P-26311-10	33 - 5	36P-2836L-00	37 – 33	20S-82386-10	10 - 33
4KM-23123-01	26 – 42	4KM-24453-00	10 - 7	5SL-25827-00	32 - 18	36P-26312-00	33 - 6	36P-2836M-00	37 – 39	5SL-82511-08	47 - 5
4FM-23125-40	26 - 6	19B-24486-01	27 – 10	5SL-25827-10	32 - 19	5VS-26332-00	34 – 10	36P-2836N-00	38 - 45	20S-82530-00	46 - 8
41 W-20125-40	26 – 24	13S-24491-00	27 - 10	5SL-25828-01	32 - 20	20S-26335-02	33 - 7	36P-2836R-00	38 - 48	3GB-82540-01	46 – 15
B40-23126-00	26 – 24	39P-24602-10	27 - 9	2D1-2582A-00	36 - 3	36C-27111-00	35 – 7 35 – 1	20S-28376-00	37 - 22	36C-8255P-10	47 - 3
B40-23136-00	26 - 22	20S-2470F-20	28 - 2	20S-2582W-00	32 - 1	5VX-27113-00	35 – 3	36P-2837J-00	37 – 22 37 – 45	20S-82566-60	46 - 5
B40-23141-00	26 – 22 26 – 11	4NK-24728-00	28 – 2 28 – 4	5SL-25838-00	32 - 1	36C-27114-00	35 – 3 35 – 2	36P-2837N-00	37 - 45 37 - 13	5PS-82576-01	46 – 5 47 – 32
D40-23141-00	26 – 11 26 – 29	20S-24730-20	28 – 4 28 – 1	2D1-2583V-00	32 - 7 36 - 1	371–27114–00	35 – 2 28 – 3	36P-2837N-00 36P-2837R-00	37 – 13 37 – 19	36C-82590-10	47 – 32 47 – 17
4EB-23144-00	26 - 29 26 - 10		28 – 1						37 – 19 37 – 1		47 = 17 45 = 1
460-23144-00		5JW-24741-00		5SL-25852-00	36 - 10	36C-27115-00	35 - 6	36P-28381-00		4XV-82911-10	
4ED 0014E 01	26 – 28	20S-2474A-10	22 - 28	5VS-25852-00	34 – 3	36C-27137-00	35 - 10	1CW-28391-30	38 - 5	3YX-82917-01	45 – 8
4EB-23145-01	26 - 7	20S-2474W-10	22 – 29	20S-25854-00	34 – 5	20S-27200-01	36 – 13	1CW-28391-40	38 - 5	36C-83310-20	41 - 1
067 00146 10	26 – 25	50W-24780-01	28 - 7	5SL-25854-00	36 - 8	4BP-27222-02	36 - 5	1CW-28392-30	38 – 25	1KB-83311-00	41 – 2
36Y-23146-10	26 – 8	20S-2478E-00	28 – 11	5SL-25855-00	36 – 9	20S-27311-00	35 – 14	1CW-28392-40	38 – 25		41 – 7

PART NO.	REF. NO.	PART NO.	REF. NO.	PART NO.	REF. NO.	PART NO.	REF. NO.	PART NO.	REF. NO.	PART NO.	REF. NO.
1KB-83311-00	41 – 12	5VX-85720-01	46 - 17	90105–10638	30 - 4	90119–06147	23 - 8	90183-05M02	37 - 6	90209–25342	17 – 21
	41 - 16	5YP-85790-00	46 - 2	90105-126A8	39 – 2	90119-06155	23 - 15		38 - 46	90209-25349	17 – 26
3D7-83318-10	41 – 5	2D1-85885-00	10 – 6	90109-060E9	38 - 18		23 - 18		38 - 49	90209-25350	17 – 27
	41 - 10	8FP-85886-00	9 - 19		38 - 39	90119-06263	16 - 14	90183-06053	21 - 10	90240-08005	36 - 18
	41 - 19	20S-8591A-10	47 – 2	90109-06168	13 - 11	90119-06264	27 – 5	90183-06069	43 - 6	90269-05074	6 - 40
36C-83320-20	41 – 6	20S-8592A-00	12 - 2	90109-064G6	30 - 2	90119-08083	13 – 7	90185-10023	35 - 17	90269-06008	21 - 42
1KB-83330-00	41 - 11	5VY-8A8E0-00	46 - 18	90109-066F0	1 - 21	90119-08084	13 – 8	90185-14012	23 - 11		37 - 35
3P6-83331-10	44 - 13	3XL-F178A-00	23 - 22	90109-08196	47 - 35	90119-10003	1 - 10	90185-16002	31 - 25		38 - 10
1KB-8333A-00	41 – 17	3D9-H3333-10	41 – 4	90109-08203	35 – 29	90149-06081	28 - 16	90201-04030	47 – 34		38 - 47
1KB-83340-00	41 – 15		41 – 9	***************************************	35 - 54	90149-06082	13 - 6	90201-05025	44 - 10		38 - 50
1KB-8334A-00	41 - 13		41 – 14	90109-083G4	32 - 2	******	13 - 17	90201-05036	42 – 6	90269-07001	21 – 36
3XV-83350-21	47 – 37		41 – 18	90109-125F1	24 - 2	90149-06093	39 – 7	90201-05043	21 – 23	90269-07007	20 - 11
20S-83371-00	47 – 38	1KB-H333A-00	41 - 3	90110-05028	27 – 11	90149-06158	39 – 5	00201 00010	44 – 6	90269-07008	22 - 27
20S-83500-20	42 - 1	1KB-H334A-00	41 – 8	90110-05112	27 – 23	90149-06302	38 - 7	90201-06025	6 - 30	90269-07010	21 - 18
3C3-83513-00	37 – 42	2D1-W0041-00	34 – 2	90110-06086	5 - 12	30143 00002	38 – 13	90201-08053	19 – 22	90269-07076	22 - 7
20S-8353E-00	42 - 2	5VX-W0042-51	36 - 2	90110-06161	7 - 8		38 – 27	90201-08054	46 - 25	00200 07070	22 - 15
36P-83559-00	37 - 5	5VX-W0042-00	30 - 10	30110 00101	7 – 11		38 - 32	90201-08066	36 - 19		23 - 16
2D1-83572-00	42 - 3	3VX-VV0043-00	30 - 10		14 – 18	90149-08030	39 - 8	90201-00000	20 - 9	90269-07077	22 - 16
36P-83615-00	42 - 7	4FU-W0047-00	30 - 7		46 - 4	90150-05023	37 - 2	90201-10035	35 - 73	90269-08001	23 - 19
4PS-83616-10	42 - 4	41 0-440047-00	30 - 7	90110-06182	18 - 9	90151-06024	17 – 15	90201-10055	20 - 6	90338-06004	25 - 19
4WM-83755-02	46 – 20	51L-W0048-00	30 - 10	90110-06195	14 - 8	90153-06034	36 – 31	90201-10031	35 – 21	90338-07043	28 - 15
5EB-83912-03	45 - 2	31L-VV0048-00	30 - 13	90110-06193	21 - 5	90157-05025	35 – 28	90201-10141	25 – 13	90330-07043	38 - 14
5JJ-83913-00	45 – 2 45 – 11	5KS-W0057-00	30 - 22	90110-06233	9 – 26	90137-03023	35 - 53	90201-10141	39 - 3		38 - 33
5VS-83922-00	34 - 9	3N3-W0037-00	30 - 0	90110-06249	36 – 17	90159-05004	35 – 33 35 – 40	90201-12000	24 – 3	90338-07157	38 - 35
4XV-83929-00	45 – 7	20S-W2341-30	25 - 9	90110-06274	14 - 24	90109-00004	35 – 40 35 – 65	90201-12050	19 – 19	90338-08226	46 – 14
2C0-83945-00	45 - 7	2TV-W2470-00	28 – 13	90110-06274	14 – 24 14 – 4	90159-05187	35 - 65	90201-12575	19 - 19	90336-06226	8 - 10
5LV-83951-00	45 – 6 45 – 6	36C-W2587-00	34 - 1	30110-00233	14 – 4	90139-03107	35 – 39 35 – 64	90201-12373	46 – 1	90340-20090	1 - 5
36C-83969-00	45 – 6 45 – 12	36P-W283G-30-P3	37 – 1	90110-06305	14 - 15	90160-04009	47 – 33	90201-12790 90201-127E1	19 – 10	90340-20090	14 - 20
5VX-83975-01	45 – 12 45 – 15	36P-W283G-30-P7	37 - 4	90110-06307	14 - 33	90160-05012	21 – 26	90201-12721	31 – 26	90386-14171	36 - 15
4HM-83980-00	34 – 12	36P-W283U-30-P3	37 - 4	90110-06335	4 - 8	90100-05012	42 - 5	90201-17017 90201-177G4	19 – 8	90387-05049	44 - 9
36P-84118-00	43 - 9	36P-W283U-60-P5	38 – 1	90110-08220	35 – 43	90164-05001	42 – 5 44 – 17	90201-17764	17 – 34	90387-06068	27 - 4
36P-84119-00	43 – 9 43 – 13	36P-W283V-30-P3	38 – 1	90110-06220	35 – 43 35 – 70	90170-06026	19 – 24	90201-20023	16 – 16	90387-06130	22 - 18
36C-84300-10	43 - 13	36P-W283V-60-P5	38 – 20 38 – 20	90111-05007	35 – 70 38 – 8	90170-06026	19 – 24 36 – 6	90201-20030	17 – 36	90387-06130	22 – 18 22 – 24
4K0-84314-G0	43 - 1	20S-W8250-40	38 – 20 47 – 1	90111-05007	38 – 8 38 – 28	90176-22081	25 – 8	90201-20278	25 – 7		22 - 24 23 - 13
5JW-84346-00	43 – 2 43 – 5	20S-YK241-00-P3	27 – 1	00111 05000		90176-22081	25 – 8 37 – 3	90201-22018	25 – 7 16 – 26		23 - 13 38 - 12
		20S-YK241-00-P3 20S-YK241-00-PB	27 - 1	90111-05030	44 – 5 37 – 34				16 – 26 38 – 9		38 – 12 38 – 31
5DM-84347-00	43 – 4 43 – 17			90111–05034		90179-08410	12 – 4	90202–05180		00007 004414	
1CW-84359-00		90105-06027	1 – 4		37 – 38	90179–10658	20 - 5	00000 00004	38 - 29 37 - 36	90387-0614M	6 - 21 27 - 14
5JW-84397-00	43 – 3	90105-06053	5 - 24		37 – 40	90179–20007	16 – 18	90202-06004		90387–061W6	
20S-84519-01	44 – 15	90105-06145	13 – 15	00111 00000	38 - 44	90179-20010	17 – 35	90202–24190	25 – 2	90387-06205	9 - 21
3F9-84553-00	44 – 8	90105-06164	6 - 3	90111–06038	22 – 20	90179-25004	25 – 4	90202–26142	25 – 5	90387-06232	21 – 37
20S-84710-00	44 – 11	90105-06187	46 – 19	00444 00407	22 – 26	90183–05008	37 – 12	90206-12005	19 – 20	90387–06260	38 - 3
20S-84735-00	44 – 12	90105-06194	14 – 5	90111-06127	27 – 12	00400 05040	37 – 18	90206-14086	36 - 16	00007 00000	38 - 22
4HC-84744-00	44 – 2	90105-07004	4 - 4	90111-10037	35 – 47	90183-05042	37 – 7	90208–20001	16 – 17	90387-06299	27 – 18
5VX-84745-01	44 – 1	90105-08113	46 – 24	90111-10044	35 – 13	90183–05076	37 – 8	90209–08295	35 – 44	90387–06372	19 – 29
20S-84753-00	44 – 7	90105-08164	12 - 6	90111-10046	35 – 22		37 – 11		35 - 71		23 - 9
5SL-84753-00	37 – 9	90105–10297	20 – 4	90111-10051	35 – 4		37 – 17	90209–21332	17 – 4	90387-064T3	37 – 53
5SL-85110-00	21 – 29	90105–10365	35 – 16	90116-10048	31 – 15		38 – 4	90209–21351	17 - 10	00007 005 16	47 – 42
3Y6-85130-02	21 – 21	90105–10638	30 – 3	90119–06137	36 – 28		38 – 23	90209–22352	17 – 9	90387–065J6	21 – 2

				-								
PART NO.	REF. NO.	PART NO.	REF. NO.	PART NO.	REF. NO.	PART NO.	REF. NO.	PART NO.	REF. NO.	PART NO.	REF. NO.	
90387–07391	37 - 44	90464–13077	47 - 23	90467-200A0	6 - 35	91317–05010	27 – 24	93210–32172	14 – 19	95602-05100	21 – 22	
90387-08089	22 – 31	90464–15065	46 – 26	90480-01558	37 – 29	91380-05008	43 - 18	93210–33133	5 – 10	00002 00.00	44 – 4	
90387-1003G	35 - 72	90464–15157	37 - 27	00.00 0.000	37 - 32	91380-06012	47 – 21	93210-46001	5 - 22	95602-05200	21 - 30	
90387-123X6	24 – 6	30404 13137	43 - 12		38 - 19	91402-20012	36 - 20	93306-00106	5 - 2	33002 03200	46 - 7	
90387-2202V	17 - 30		43 - 12		38 - 40	91402-25015	35 – 26	93306-00100	16 – 12	95602-10100	25 – 14	
90387-25024	16 - 20	90464-15195	47 - 27	90480-07003	21 - 12	91402-23013	35 – 20 35 – 37	93306-20352	29 – 2	95602-10100	31 – 16	
90387-25024 90387-2504A	17 – 18	90464-16003	25 – 21	90480-08005	22 - 2		35 – 37 35 – 51	93306-20483	29 – 2 17 – 14	95602-10200	45 – 4	
		90404-10003		90460-06003				93300-20463				
90387–2513E	17 - 7	00404 40005	36 – 22	00400 40004	22 – 9	04704 00040	35 – 62	00000 00050	17 – 37	95612-08625	1 - 9	
90387-253M6	17 - 2	90464–16005	27 – 26	90480-10334	22 - 19	91701–08042	35 – 25	93306–20659	31 – 11	95612–12100	24 – 4	
90387-2813C	17 – 19	90464–16006	25 – 20		22 – 25		35 – 36	93306–30317	31 – 2	95617–06100	34 – 8	
90387-2813D	17 – 24		37 – 26	90480-12072	21 – 3		35 - 50		31 – 4	95702–06500	21 – 7	
90401-10020	34 – 18	90464-16011	23 - 20	90480-12314	9 – 16		35 - 61	93306-30525	17 – 13		27 – 17	
	36 - 24	90464-18002	21 – 4	90480-14003	38 – 2	91808-16023	1 – 6	93306-30550	17 – 17		28 – 5	
	36 - 26		34 - 24		38 – 21	91808-17032	7 – 2	93310-340N8	16 – 19		28 - 10	
90401-10038	34 – 19	90464-20010	47 – 24	90480-14004	37 - 43	92012-05025	46 – 6	93317-11295	14 – 27		37 – 51	
90401-20008	8 - 6		47 - 26	90480-15363	6 - 20	92012-06020	19 – 28		19 – 16		47 - 43	
90430-06014	5 - 8	90464-20213	47 - 25	90480-16007	47 - 41		23 - 14	93317-22262	23 - 3	95702-08500	47 - 39	
90430-08119	1 – 8	90464-23041	10 - 32	90480-16010	27 – 3	92014-06010	12 - 10	93399-99931	25 – 1	95702-10500	35 – 5	
90430-08143	14 - 21	90464-24230	38 - 38	90480-18276	44 - 16	92014-08014	14 - 22	93399-99932	26 - 40	95802-06010	20 - 15	
90430-10005	34 - 20	90464-25004	44 - 14	90480-23345	21 - 27	92014-08020	35 - 68	93440-25186	17 – 5	95802-06012	21 - 17	
	36 - 25	90464-31001	21 – 25	90501-12743	35 - 33	92017-08025	22 - 30	93440-28062	17 - 22		22 - 22	
	36 - 27	90464-34002	13 - 27		35 - 58	92902-04100	34 - 14	93450-17129	2 - 8		25 – 19	
90430-10148	46 – 16	90465-08045	14 - 6	90501-225A9	16 – 13	92902-04600	21 – 34	93501-04011	35 - 34		34 - 22	
90445-05003	37 - 23	90465-10030	8 – 14	90506-15005	19 – 1	02002 01000	34 – 15	00001 01011	35 - 59		36 - 30	
90445-070K7	37 - 15	90465–10042	14 – 25	90506-23008	36 – 21	92902-08600	31 – 23	93511-32017	16 – 21		37 – 28	
30443-070101	37 - 13	90465-13M18	28 – 12	90506–23018	35 – 18	92902-10200	25 – 12	93607–44002	4 – 11		37 - 31	
90445-08025	6 - 45	90465-14011	14 - 17	90506–26008	35 - 8	92907-06100	6 – 17	93608–17263	14 – 14		43 – 11	
90445-081F2	6 - 43	90465-15011	27 - 7	90506-50001	35 - 6	92907-06100	6 – 17 6 – 18	93900-00030	29 - 7		43 – 11	
90445-106J2	27 – 27	90405-15011	47 – 36	90508-18052	16 – 25	93101–12173	5 - 3	93900-00030	29 = 7 31 - 8	95802-06014	38 – 16	
90445-10652		00407 00075						04440 47400		95802-06014		
00445 40000	27 – 29	90467–08075	6 - 46	90508–20572	35 – 24	93102-12106	19 – 11	94112–17103	29 - 6	05000 00010	38 - 36	
90445-12009	6 - 38		6 - 52		35 – 49	93102-12224	14 – 28	94116–17019	31 - 7	95802-06016	47 – 45	
90445-12012	6 - 9	90467-090A2	27 – 28	90508-32141	19 – 5	93102-25017	29 – 3	94580-25080	7 - 6	95802-06025	6 – 27	
90445-170K9	35 – 9		27 – 30	90520-15002	47 – 15	93102–25044	31 – 3	94582–37118	31 – 19	95802-06030	6 – 28	
90450-22017	5 – 18	90467-10041	9 – 14	91312-06016	46 – 22	93102–35423	17 – 32	94591–68120	4 – 5	95812-06030	7 – 3	
	6 - 36	90467-11044	36 – 11	91312-06020	1 – 20	93106–22019	23 – 4	94701-00318	1 – 12	95812-06045	13 – 13	
90450-32003	6 - 6	90467–11090	6 - 10		9 – 3	93106-40041	31 – 13	95022-06008	47 - 10	95812-06055	13 – 9	
	6 - 12		6 – 13		19 – 15	93108-35004	23 – 6	95022-06012	13 – 26	95812-06065	13 – 12	
	6 - 24		6 - 37	91312-06025	8 - 13	93109-08061	14 – 29		36 - 33	95812-06100	13 – 14	
90450-32006	5 – 21		6 - 39		13 - 20		16 – 23	95022-06014	14 – 31	95812-08065	13 – 10	
	6 - 11		10 - 25	91312-06060	1 - 11	93210-04092	13 – 3	95022-06025	40 - 9	95822-06010	21 - 19	
	6 - 25	90467-110A2	5 - 26	91312-06090	27 - 15	93210-06632	16 - 28	95022-08012	1 - 7	95822-06012	6 - 33	
90450-35001	5 - 16	90467-14015	9 - 22	91312-08025	21 - 39	93210-06667	7 - 15	95024-06020	5 - 7		21 - 44	
90450-38003	5 - 20	90467-15001	9 – 18	91312-08030	25 - 10	93210-09165	7 – 14	95024-06030	21 – 6	95822-06014	38 - 42	
90450-53007	9 – 15	90467-17003	9 - 24		25 - 16		13 - 24	95027-06020	45 - 5	95822-06025	37 – 48	
90450-63006	9 – 4		11 - 8	91312-10025	26 - 39	93210-14003	7 – 10	95302-06600	16 - 31	95822-08020	20 - 3	
90464-07012	6 – 51	90467-17089	11 - 3	91312-10035	20 - 7	93210-15566	8 - 8	95302-08600	31 - 22	95822-08035	37 - 47	
90464-10233	6 - 47		11 - 5	91312-10045	20 - 8	93210–16325	13 – 22	95314–06700	19 – 25	95822-10020	6 - 50	
90464-13077	47 – 22	90467-17128	11 - 9	91314-08040	26 – 37	93210-27194	14 – 12	95602-04100	21 – 35	95824-06012	6 – 31	
	., 22		5		20 97						<u> </u>	

PART NO.	REF. NO.	PART NO.	REF. NO.	PART NO.	REF. NO.	PART NO.	REF. NO.	PART NO.	REF. NO.	PART NO.	REF. NO.
95824-06016	12 - 8										
95824-06020	12 - 7										
95827-06016	6 - 53										
97307-06012	6 - 16										
97607-05255	45 - 16										
97702-50014	22 - 4										
*****	22 - 11										
97702-50016	37 – 14										
0.702 000.0	37 – 20										
	43 - 8										
	43 – 10										
	43 - 14										
97702-60525	46 - 13										
97706-04012	44 - 3										
98502–04012	21 – 33										
90302-04012	34 - 13										
00507 04040											
98507-04010	45 - 10										
98507-05010	10 - 10										
98507-05020	45 - 18										
98507-05030	45 - 13										
98507-05045	45 - 14										
	45 - 17										
98507-06012	10 - 11										
98704-03020	45 - 9										
98902-05012	9 - 20										
98902-05020	9 - 8										
99002-10600	19 – 13										
99009-12400	5 - 9										
99009-17400	19 – 9										
99244-00180	38 – 6										
	38 - 26										
99530-08012	14 – 3										
99530-10014	13 – 4										
99530-10114	1 - 23										
99590-08012	14 - 32										